A RARE CAUSE FOR 46,XX OVARIAN DYSGENESIS: PERRAULT SYNDROME

Gülay Karagüzel Ayşenur Ökten

Department of Pediatric Endocrinology, Karadeniz Technical University, School of Medicine, Trabzon, Turkey

INTRODUCTION

- In 1951, Perrault reported the association of gonadal dysgenesis and deafness, now referred to as Perrault syndrome (PS)
- PS is a rare autosomal recessive condition affecting both females and males, only females have gonadal dysgenesis associated with sensorineural deafness which is present in both sexes

INTRODUCTION

- The most commonly reported additional manifestations are neurologycal, including mental retardation, cerebellar hypoplasia, and neuropathy
- PS is a genetically and clinically heterogeneous disorder

INTRODUCTION

- Sensorineural hearing impairment and ovarian dysgenesis are the cardinal signs of PS in females
- Its pathogenetic basis is still unclear
- · We present a case of PS in a girl

12-year-old girl

- She referred to our department with thyroid dysfunction
 - She was the first child of nonconsanguineous parents
- Height: 139 cm (<3.p), Weight: 31 kg
 (3.p), Height SDS -2.93
- · Mental retardation, hearing loss
- · Normal external genitalia, prepubertal
- Hemogram, blood glucose, renal and liver function tests were normal

12-year-old girl

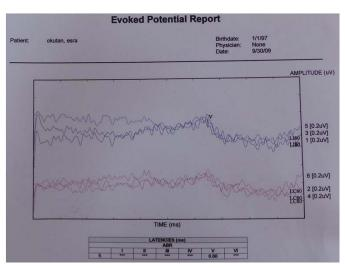
 Serum free-thyroxine: 1.29 ng/dL, TSH: 8.4 uIU/mL subclinical hypothyroidism

- · Thyroid ultrasound: Normal
- · Metabolic screening: Normal

Estradiol: 5.7 pg/mL, LH: 34.8 mIU/mL, FSH: 119.7 mIU/mL primary ovarian insufficiency Pelvic ultrasound: Atrophic uterus and ovaries were not visualised Pelvic MRI: ovaries were not visualised

Karyotype:46, XX "ovarian dysgenesis"

Audiometry: Sensorineural deafness

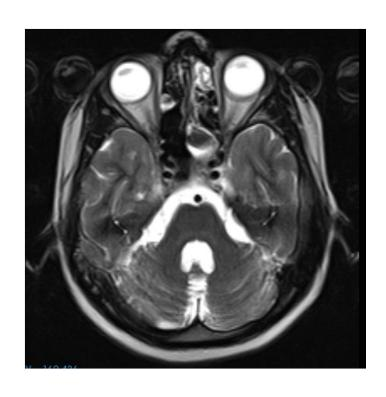


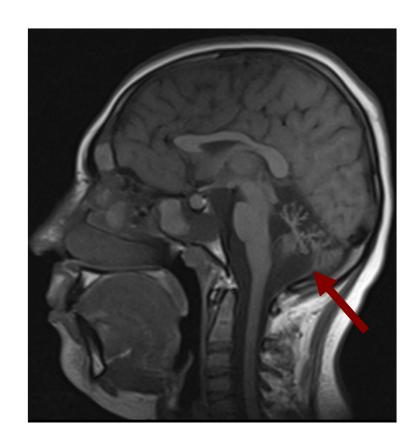


Brain MRI: Vermis hypoplasia

Audiometry: Sensorineural deafness

Perrault Syndrome





Perrault Syndrome

- · Levothyroxine
- · Hormone replasment therapy
- · Vitamin D, Calcium
- · Laparoscopy
 - September 22, 2014

CONCLUSIONS

- PS is a rare cause of ovarian dysgenesis, but should be considered in a girl with deafness
- It has been identified mutations in CLPP, HARS2, and LARS2 genes, but no definitive gene mutation for PS and further studies are needed to establish of the underlying molecular defect

CONCLUSIONS

- Type 1: static, without neurological illness
- Type 2: with progressive neurological disease
- PS can be diagnosed by a careful clinical evaluation