





Efficacy of Real-Time Continuous Glucose Monitoring in Type 1 Diabetic pre-school and school children treated with Multiple Daily Injections

RICCARDO SCHIAFFINI, NOVELLA RAPINI, GRAZIA PELLICANO, PATRIZIA IPPOLITA PATERA, PAOLO CIAMPALINI, MARIA CRISTINA MATTEOLI, ANNALISA DEODATI, STEFANO CIANFARANI- Bambino Gesù Children's Hospital - Diabetes Unit - ROME - ITALY

BACKGROUND

Young children affected by Type 1 Diabetes (T1D) are prone to fluctuation in glucose levels and hardly reach a stable good glycometabolic control, especially when treated with Multiple Daily Insulin Injections (MDI). The recent Real-Time Continuous Glucose Monitoring (RT-CGM) System, Dexcom G5, the only available device registered for non-adjunctive insulin intervention, potentially facilitates a better management of the disease, mostly due to hypo and hyperglycemia alerts and glucose trend's arrows.

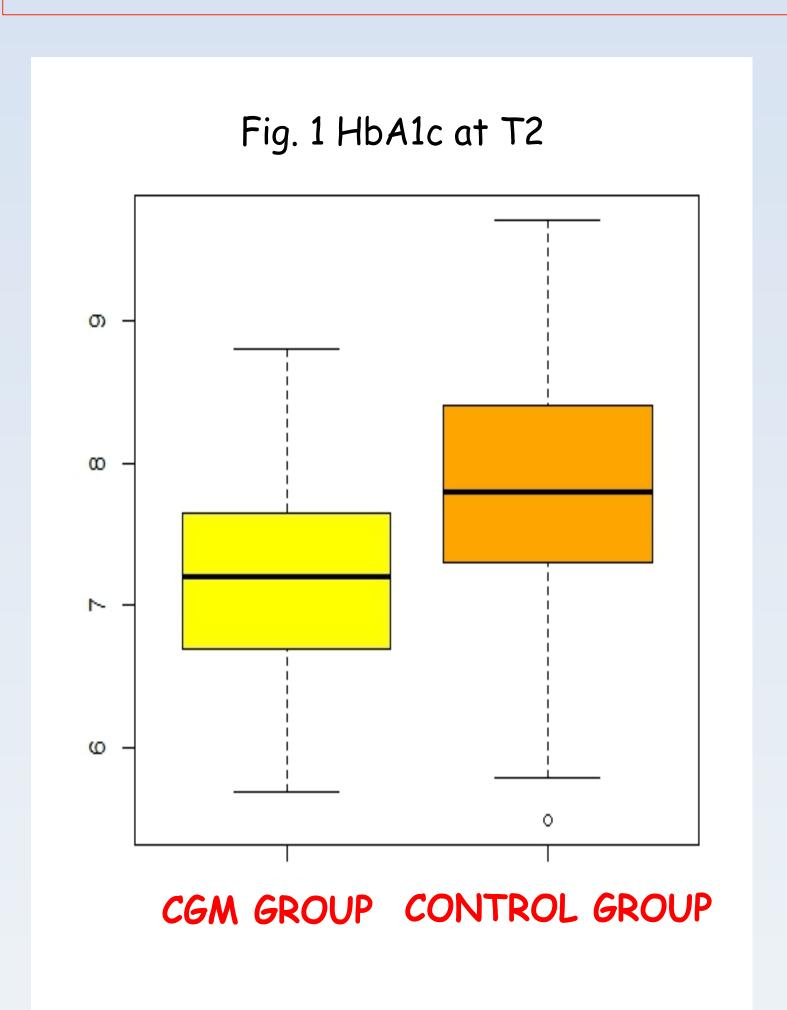
AIM OF THE STUDY

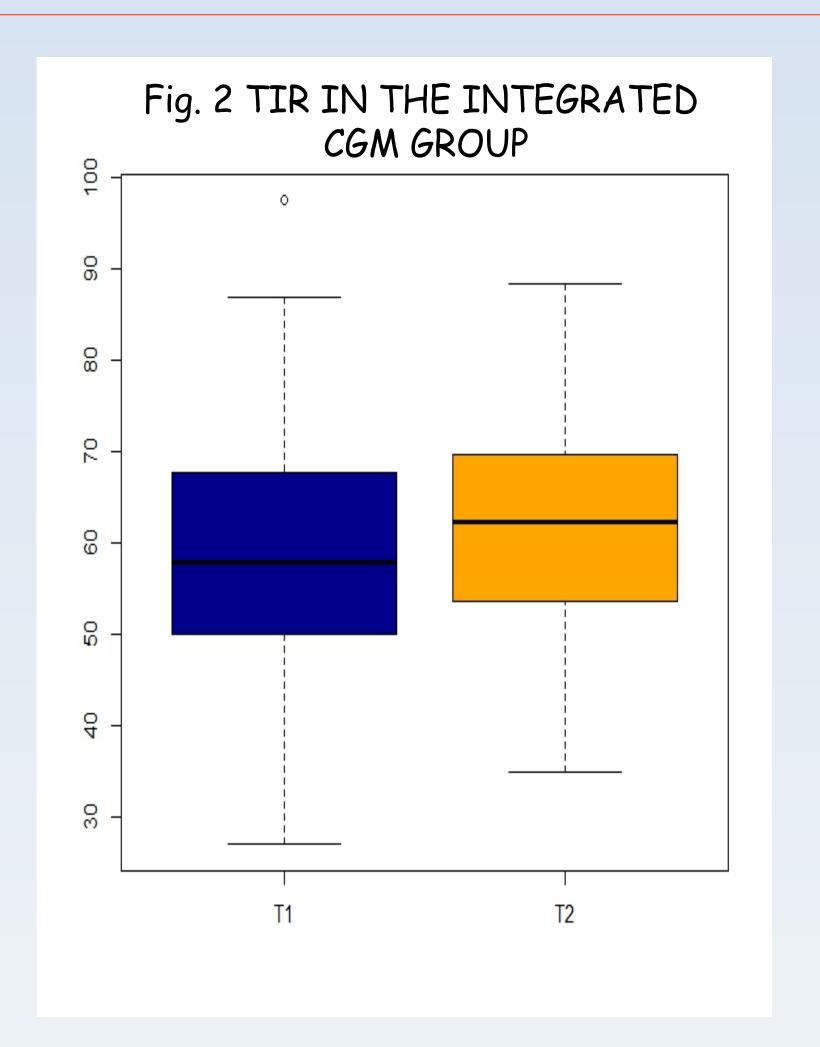
To evaluate the effect of the RT-CGM on glycometabolic control, glucose variability and hypoglycemic risk in T1D children under 10 years, treated with MDI, compared to a control group traditionally monitored with Self Monitoring of Blood Glucose (SMBG).

RESULTS

HbA1c resulted significantly reduced at T2 in the RT-CGM treated groups as compared to control groups - 13 control children with consolidated T1D (7,2±0,72% vs 7,7±0,94%; p<0.007 - FIG.1). TIR resulted significantly (p < 0.03) increased at T2 in the integrated RT-CGM treated group (FIG.2). In particular, the increase of TIR at T2 was observed for both CGM groups (FIG.3), at onset and during consolidated T1D.

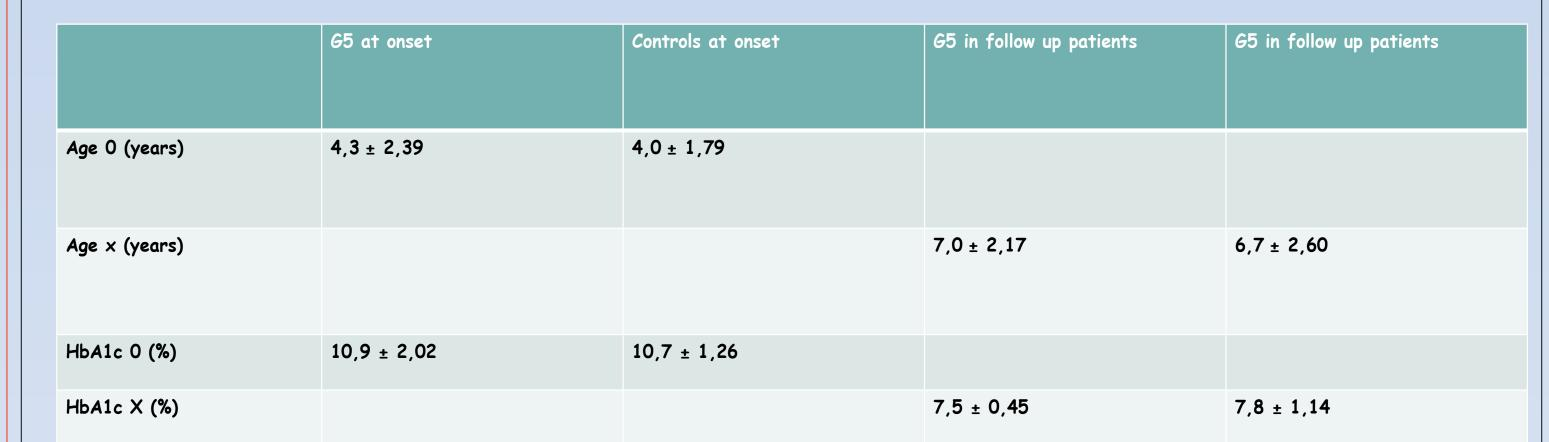
Reduction of Time in Hypo was reported for all patients using CGM, both at onset of diabetes and also during consolidated disease.



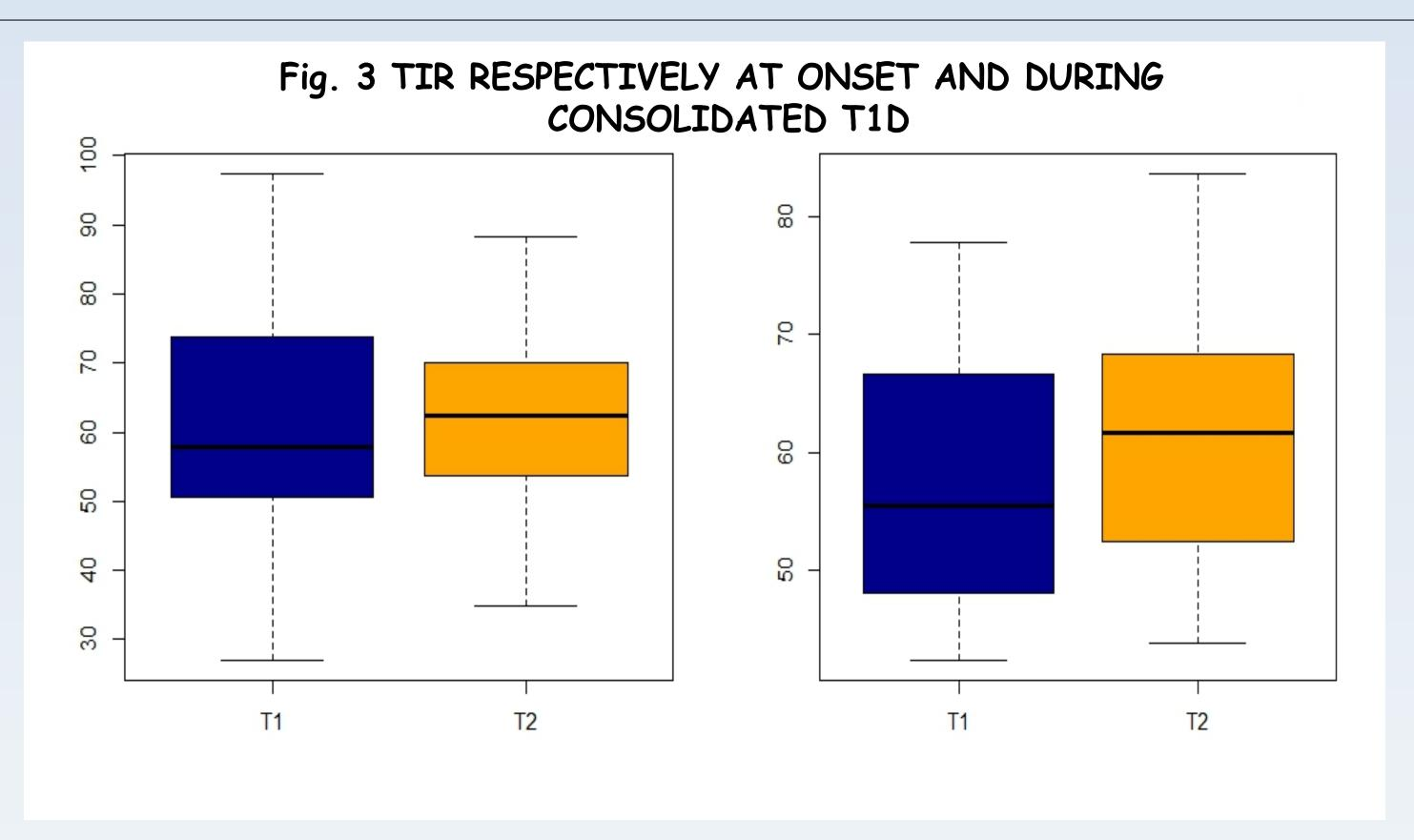


Patients and Methods. It is an observational study. 73 T1D children < 10 years of age were enrolled and were subdivided into four groups:

- 21 children at onset of diabetes monitored with RT-CGM Dexcom G5
- 29 control children at onset of diabetes monitored with SMBG
- 10 children with consolidated T1D (Disease Duration > 1 year) monitored with RT-CGM Dexcom
- monitored with SMBG



After 12 (T1) and 24 weeks (T2) HbA1c, Time in Range (70-180 mg/dl), Time in Hypo (< 70 mg/dl), Time in Hyper (> 180 mg/dl) and Coefficient of Variation (CV) were evaluated.



CONCLUSIONS.

RT-CGM Dexcom G5 was proven to have a clinically significant effect on glucose control and glucose variability in very young children with T1D treated with a MDI scheme, both at onset of diabetes and during disease's follow-up.

REFERENCES

H. Peter Chase, Roy W. Beck, Dongyuan Xing, William V. Tamborlane, Julie Coffey, Larry A. Fox, Brett Ives, Joyce Keady, Craig Kollman, Lori Laffel, Katrina J. Ruedy; Continuous Glucose Monitoring in Youth with Type 1 Diabetes: 12-Month Follow-Up of the Juvenile Diabetes Research Foundation Continuous Glucose Monitoring Randomized Trial. Diabetes technology e Therapeutics, 2010.

L. Laffel, Improved Accuracy of Continuous Glucose Monitoring Systems in Pediatric Patients with Diabetes Mellitus: Results from Two Studies. Diabetes Technology & Therapeutics, 2016







