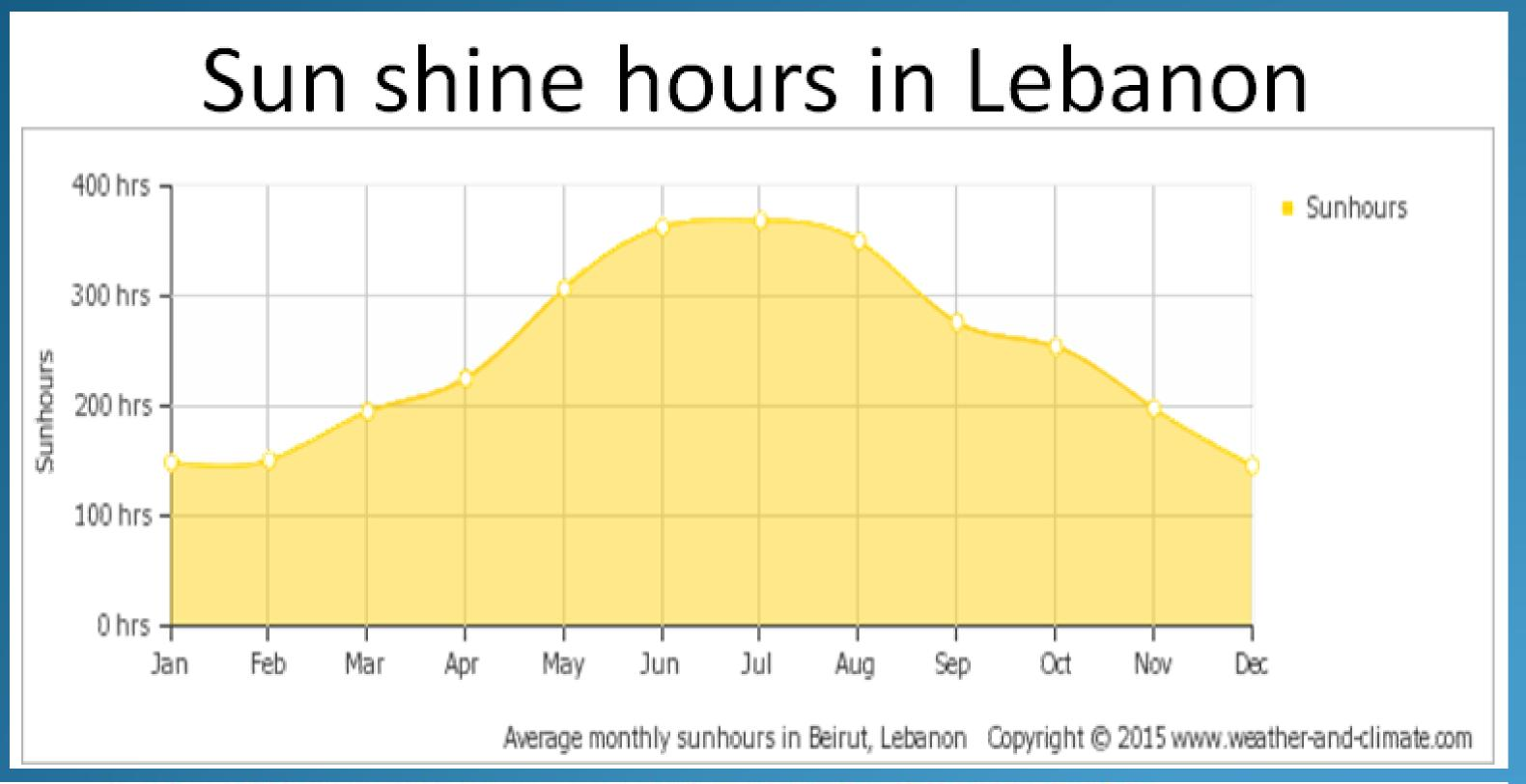
Low Level Of Vitamin D Increases The Risk Of Low Energy Fractures In Children.

Nicolas Georges, Hoyek Fady, Assaf Elias, Akiki Simon

Pediatric Depatment, Centre Hospitalier Universitaire Notre Dame de Secours, Jbeil, Lebanon, Holy Spirit University of Kaslik, Faculty of medicine and medical sciences, Universitaire Lebanon.

Introduction: The physiological process by which vitamin D regulates calcium and phosphorus metabolism, the major mineral constituents of bone tissue, is by far very well understood. However, the clinical implementation of vitamin D deficiency on bone fragility in childhood remains controversial.



Prevalence of hypovitaminosis D by country in children in the Middle East and North Africa

								25-OHD (ng/ml)					
	Author	Year	Country - City	Latitude	N	Gender	Age (yrs) Mean±SD range	Mean± SD	% < 10-12	% between 10-20	Predictors	Comments	
	El-Hajj Fuleihan	2001	Lebanon- Beirut	33°N	346	81 boys 88 girls	13.3 ± 1.6	Boys: 19±7 Girls: 15±8 All: 17±8	Boys: 9% Girls: 32% All: 21%	Boys: 46% Girls: 42% All: 44%	Gender Season SES	Children selected 3 schools of different SES	
ı						83 boys 94 girls	13.3 ± 1.7	Boys: 24±0 Girls: 19±7 All: 22±7	Girls: 8% All: 4%	Boys: 25% Girls: 46% All: 36%	Clothing		
	Bahijri	2001	Saudi Arabia- Jeddah	21 °N	935		4-72 months	 4-6mon: 26.2±14.1 6-12mon: 24.9±14.1 12-24mon: 24.6±14 24-36mon: 6.7±11.3 36-72mon: 4.2±11.5 	• 4-6mon: • 6-12mon: • 12-24mon • 24-36mon • 36-72mon	14% 13% : 14% : 4%	Episodes of diarrhea Dietary intake of vitamin D Sun exposure	Random selection covering all districts and all SES	
Deliteration of the last	Moussavi	2005	Iran- Isfahan	32° N	318	153 boys 165 girls	14-18	Boys: 37.3±18.8 Girls: 16.8±8.4	< 20 r Boys: 18% Girls: 72%	ng/ml	Gender Sun exposure	Cross-sectional, multistage random selection from schools	
	Dahifar	2006	Iran- Tehran	35° N	414	Girls	11-15	All: 30	All: 3.6%		Ca intake Sun exposure	Cross-sectional, random selection from schools	
	El-Hajj Fuleihan	2006	Lebanon- Beirut	33° N	363	184 boys 179 girls	10-17	All: 16±9	Boys: 12% Girls: 33%	Affilia A. A. San Market and A. San	Gender Winter	Convenience sample, from 4 schools, balanced geographical and socioeconomic presentation	
	Siddiqui	2007	Saudi Arabia- Jeddah	21° N	433	Girls	12-15	-	All: 81%		Family income Sun exposure Intake of dairy products	Randomly selected from different schools	

Objective: The aim of this case-control study is to investigate the prevalence of vitamin D deficiency among Lebanese children who experienced a "low-energy" fracture in our center.

Case children All children aged 1-15 presented to the **Emergency Department** (E.D.) with low-energy fracture

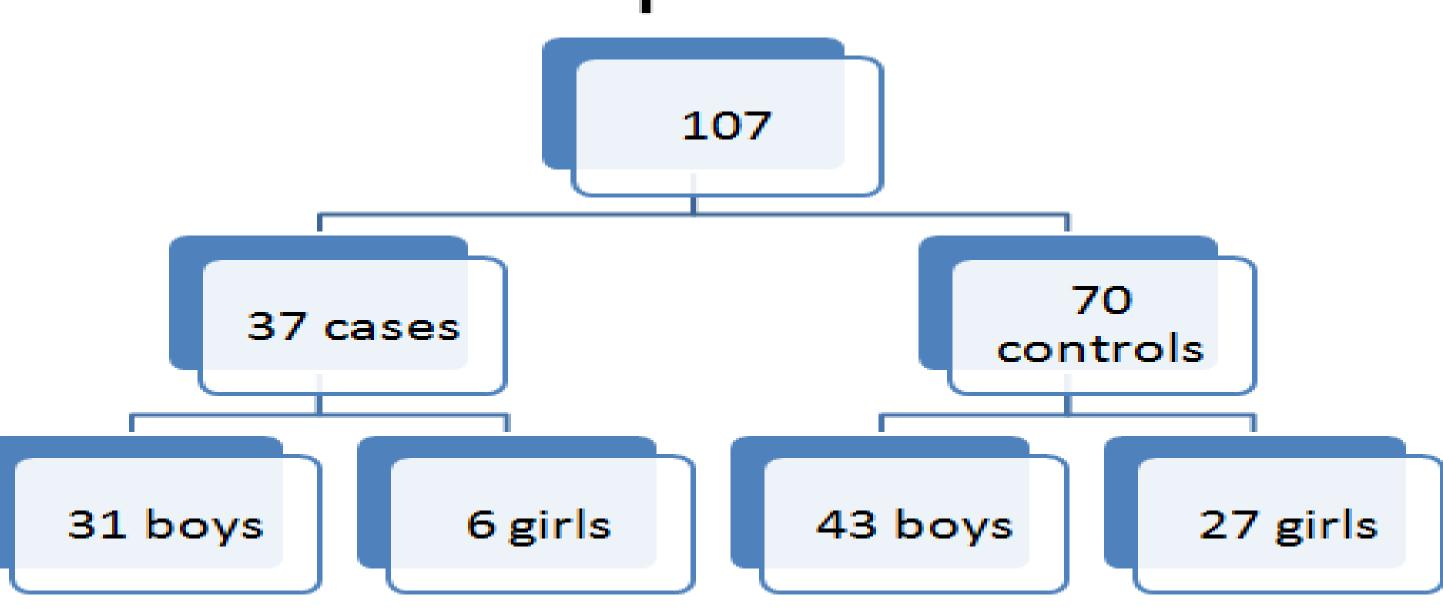
Control children

All healthy children aged 1-15 with **no** history of fractures or other diseases

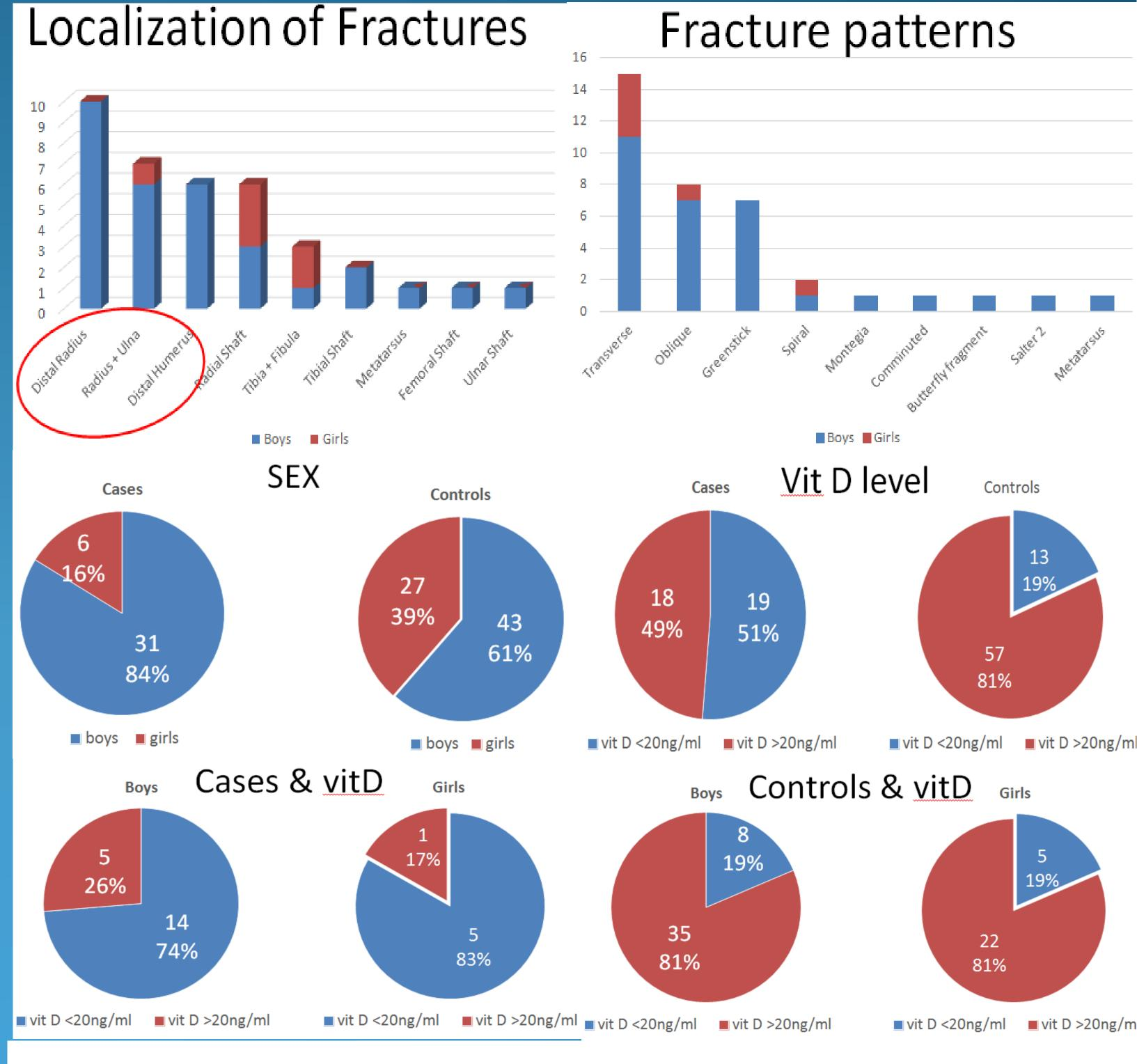
All participants had their vitamin D level measured only after submission of informed consent by the parents

Materials and Methods: A total of 37 cases and 70 control patients were included in this study. All healthy children admitted to the emergency department between 1 and 15 years of age were potential candidate for this study. Fracture was confirmed by conventional X-ray radiography and 25-HydroxyVitamin D level of the same candidates was measured.

Sample size



Results:

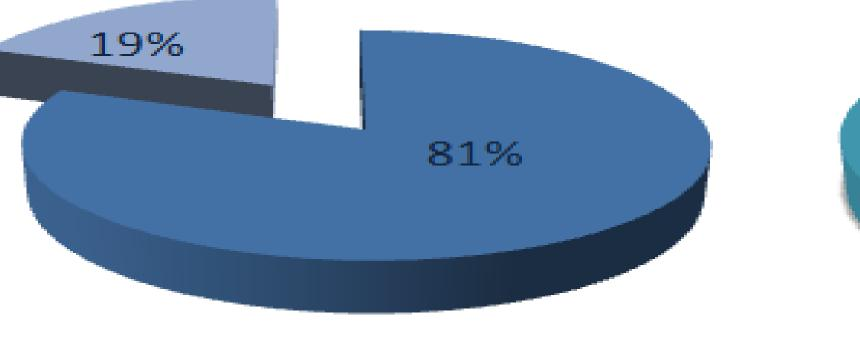


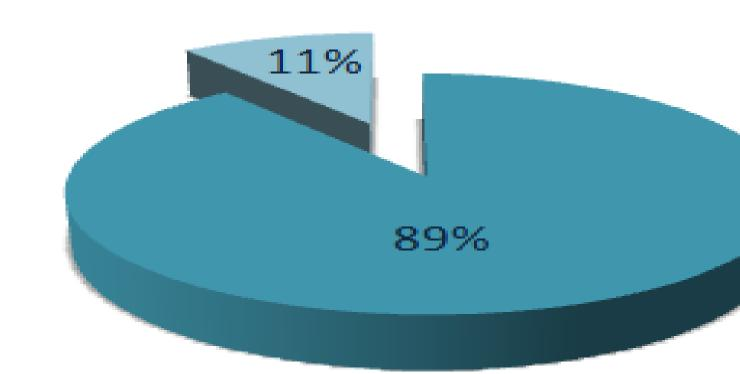
Period of occurence of fracture

- March to October
- November to February

Vitamin D deficiency among case patients

- March to October
- November to February



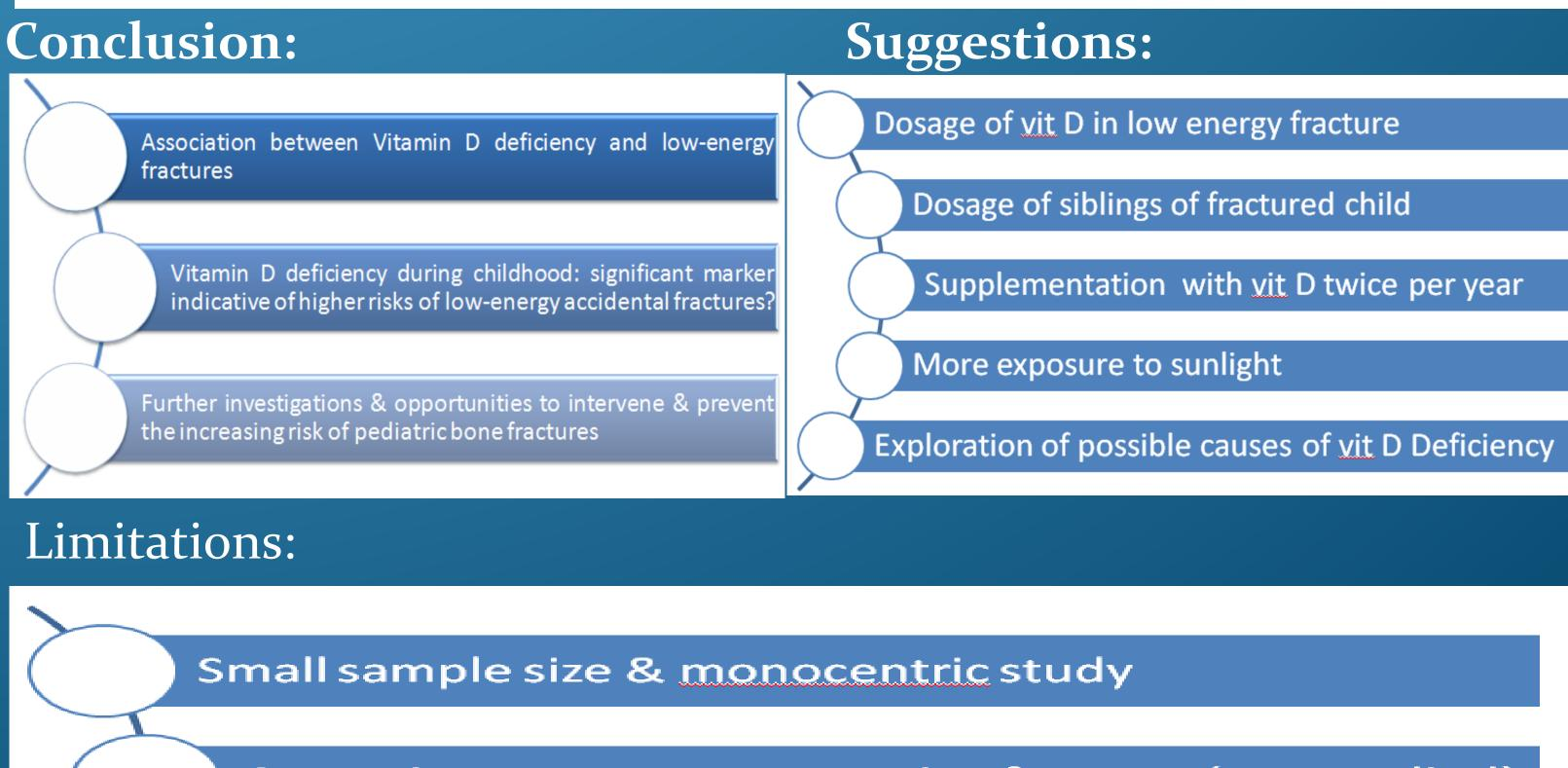


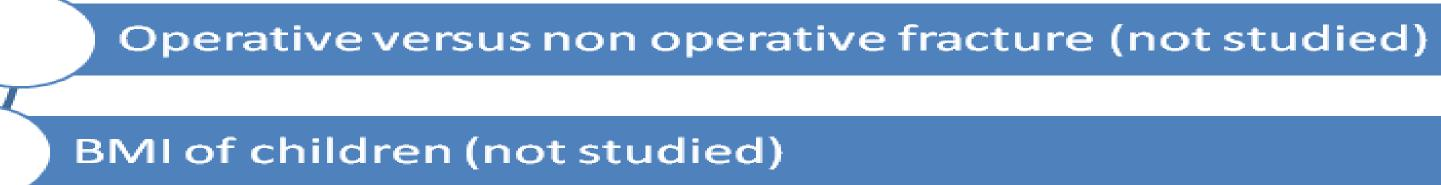
Univariate analysis Vit D & low energy fracture cases & controls

Low vit D	Cases	controls	Total
Yes<20ng/ml	19(11)	13(21)	32
No>20ng/ml	18(26)	57(49)	79
Total	37	70	107

Chic square: 12.4076 with one degree of freedom

P-value: 0.000428 < 0.001





Poster

presented at:



