Adult height of patients enrolled in PATRO Children, an ongoing observational study of the long-term safety and effectiveness of **Omnitrope**[®]

Shankar Kanumakala,¹ Philippe Backeljauw,² Karl Otfried Schwab,³ Sandro Loche,⁴ Markus Zabransky,⁵ Hichem Zouater⁵

¹Department of Paediatrics, Royal Alexandra Children's Hospital, Brighton & Sussex University Hospitals NHS Trust, Brighton, UK; ²Division of Pediatric Endocrinology, Cincinnati Children's Hospital Medical Center and University of Cincinnati College of Medicine, Cincinnati, Ohio, USA; ³Department of Pediatrics and Adolescence Medicine, University Hospital Freiburg, Freiburg, Germany; ⁴Pediatric Endocrinology, Ospedale Pedatrico Microcitemico 'A. Cao' - AOB Cagliari, Italy; ⁵Sandoz GmbH, Holzkirchen, Germany

Introduction

- Omnitrope[®] is a recombinant human growth hormone (rhGH, somatropin) approved by the European Medicines Agency in 2006, with approval granted on the basis that it matches the reference medicine (Genotropin[®], Pfizer) in terms of safety, efficacy and quality.
- Replacement GH therapy stimulates linear growth and increases growth rate in children with growth hormone deficiency (GHD).¹
- rhGH therapy is also approved for paediatric use in other indications, such as children with Turner Syndrome (TS) and Prader-Willi Syndrome (PWS), short children born small for gestational age (SGA), and children with chronic renal insufficiency (CRI).¹ GH therapy is also approved for the treatment of idiopathic short stature (ISS) in the United States, Canada and Brazil.

• Auxological data may be recorded at each visit. Height velocity (HV, cm/year), height standard deviation score (HSDS), and HVSDS are derived from height measurements and country-specific reference tables.

• It is anticipated that patients will be treated with Omnitrope[®] until they achieve AH. Patients are considered to have reached AH if they discontinue the study due to reaching AH/bone age maturity, or reaching near AH according to the opinion of their treating physician.

Results

• As of January 2019 (approximately 13 years since the study start), 5777 patients were enrolled in the study and included in the effectiveness population (all patients with a documented height measurement at the start of Omnitrope[®] treatment and at least one measurement of height during Omnitrope[®] treatment) [Table 1].

SGA patients

• In SGA patients who reached AH, 123 (39.8%) were male and 186 (60.2%) were female.

P2-178

- Mean (SD) Omnitrope[®] treatment duration in the study was 4.4 (2.1) years and 3.6 (2.0) years in rhGH-naïve (n=291) and pretreated (n=90) SGA patients, respectively.
- In rhGH-naïve patients, mean (SD) baseline HSDS was -2.63 (0.82); at AH, mean (SD) HSDS was -2.08 (1.20). In pre-treated patients, mean (SD) baseline HSDS was -1.37 (1.23); at AH, mean (SD) HSDS was -2.04 (1.19) [Figure 3].

Figure 3. HSDS at baseline and adult height in rhGH-naïve and pre-treated SGA patients

• The PAtients TReated with Omnitrope (PATRO) children study is an ongoing, long-term, post-marketing surveillance programme for Omnitrope[®].

Objectives

- The main objective of PATRO Children is to assess the long-term safety of rhGH, particularly in terms of diabetogenic potential and risk of malignancies (and all potential risks in PWS patients).
- The effect of rhGH treatment on growth and adult height (AH) is assessed as a secondary objective of the study.
- Here we present data on AH achievement as of January 2019.

Methods

- PATRO Children is an international, longitudinal, non-interventional study, conducted in hospitals and specialised endocrinology clinics across 14 different countries.²
- The study population includes infants, children and adolescents receiving Omnitrope[®] therapy according to country-specific prescribing information.

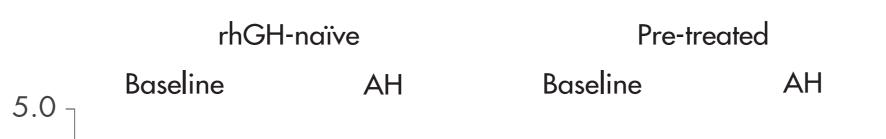
| Table 1. Patient characteristics (effectiveness population) | |
|---|--------------|
| Characteristic | N (%) |
| All patients | 5777 (100.0) |
| Male | 3418 (59.2) |
| Female | 2359 (40.8) |
| rhGH-näive | 4912 (85.0) |
| Pre-treated | 861 (14.9) |
| Missing | 4 |
| GHD patients | 3482 (60.3) |
| Male | 2348 (67.4) |
| Female | 1134 (32.6) |
| rhGH-näive | 2966 (85.2) |
| Pre-treated | 513 (14.7) |
| Missing | 3 |
| SGA patients | 1570 (27.2) |
| Male | 834 (53.1) |
| Female | 736 (46.9) |
| rhGH-näive | 1353 (86.2) |
| Pre-treated | 216 (13.8) |
| Missing |] |
| TS patients | 285 (4.9) |
| Male | — |
| Female | 285 (100.0) |
| rhGH-näive | 228 (80.0) |
| Pre-treated | 57 (20.0) |
| PWS patients | 201 (3.5) |
| Male | 95 (47.3) |
| Female | 106 (52.7) |
| rhGH-näive | 167 (83.1) |
| Pre-treated | 34 (16.9) |
| ISS patients | 185 (3.2) |
| Male | 106 (57.3) |
| Female | 79 (42.7) |
| rhGH-näive | 152 (82.2) |
| Pre-treated | 33 (17.8) |
| CRI patients | 54 (0.9) |
| Male | 35 (64.8) |
| Female | 19 (35.2) |
| rhGH-näive | 46 (85.2) |
| | 8 (14.8) |

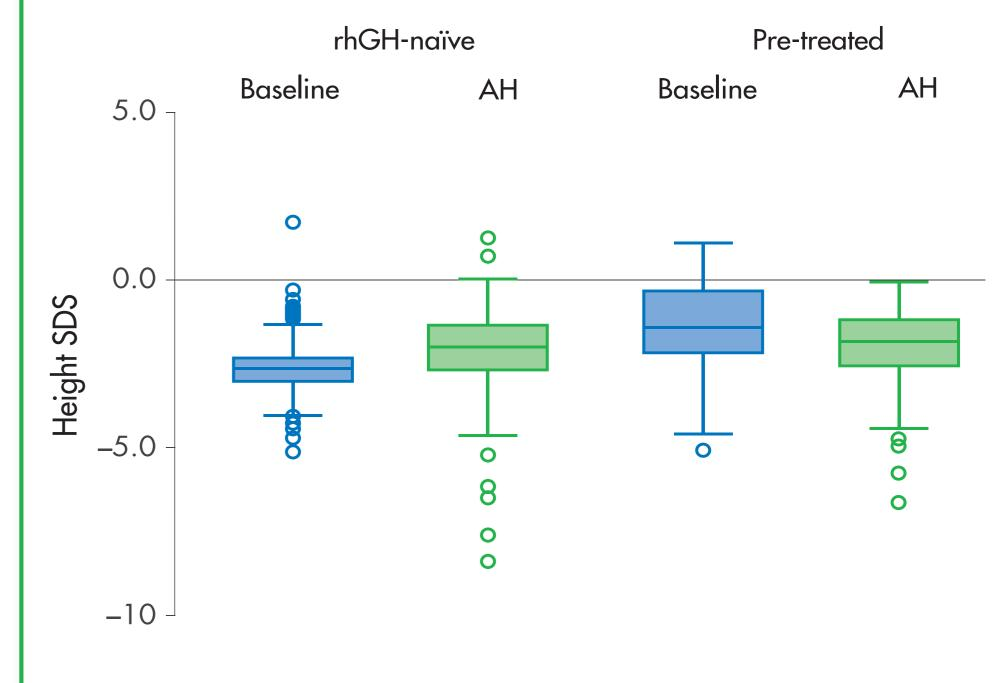
- Overall, 4912 patients (85.0%) were rhGH-naïve at study entry and 861 (14.9%) had previously received rhGH treatment.
- To date, 1209 patients (20.9%) (male, n=626; female, n=583) have reached AH according to the opinion of their treating physician. Of these, 925 patients (76.5%) were rhGH-naïve at study entry and 283 (23.4%) were not.
- Of the patients who reached AH, 772 (63.9%) had GHD, and 309 (25.6%) were born SGA.

GHD patients

- Among GHD patients who reached AH, 479 (62.0%) were male and 293 (38.0%) were female.
- Mean (SD) Omnitrope[®] treatment duration in the study was 4.1 (1.9) years and 3.3 (2.0) years in rhGH-naïve (n=614) and pretreated (n=157) GHD patients, respectively.
- In rhGH-naïve patients, mean (SD) baseline HSDS was -2.34 (0.88); at AH, mean (SD) HSDS was -1.32 (1.10)]. In pre-treated patients, mean (SD) baseline HSDS was -1.29 (1.11); at AH, mean (SD) HSDS was -1.16 (1.07) [Figure 1].

Figure 1. HSDS at baseline and adult height in rhGH-naïve and pre-treated GHD patients

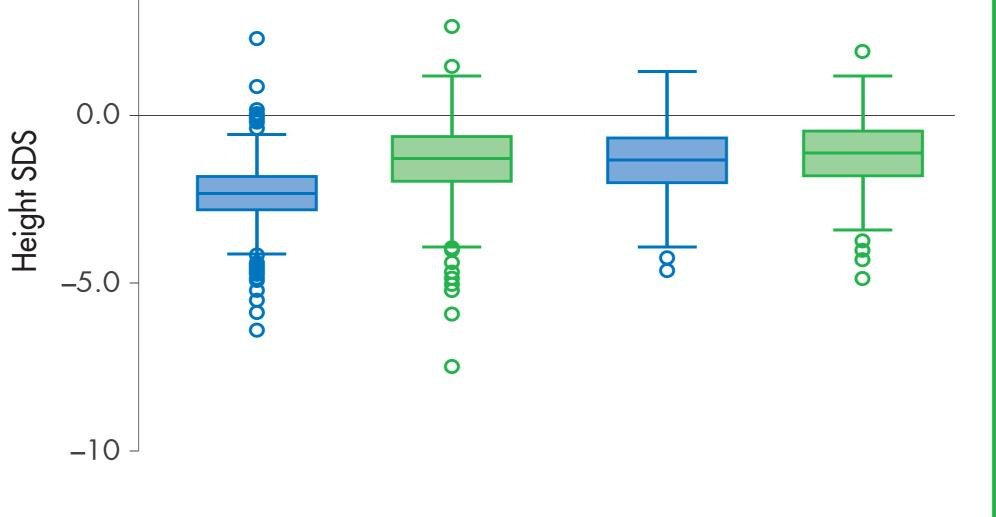




AH, adult height; HSDS, height standard deviation score; rhGH, recombinant human growth hormone; SD, standard deviation; SGA, small for gestational age

- Mean (SD) HSDS at AH was -2.17 (1.34) in patients who were pubertal at baseline (n=107) and -2.02(1.11) in patients who were pre-pubertal (n=199).
- The mean (SD) difference in AH achieved and estimated target height was -6.82 (6.97) cm.
- The mean (SD) difference between AH SDS and target height SDS for different categories of SGA patients are shown in Figure 4.

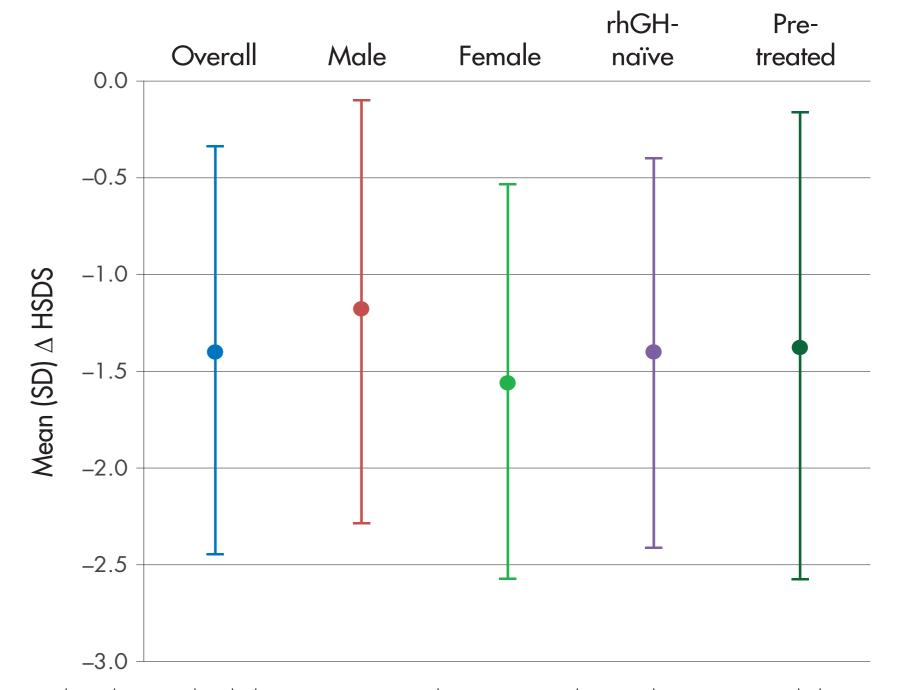
Figure 4. Difference between adult HSDS and target HSDS in SGA patients



AH, adult height; GHD, growth hormone deficiency; HSDS, height standard deviation score; rhGH, recombinant human growth hormone; SD, standard deviation

- Mean (SD) HSDS at AH was -0.99 (1.14) in GHD patients with multiple pituitary hormone deficiencies (n=64), -1.30(1.09) in patients with isolated GHD (n=635), and -1.40 (0.99) in GHD patients with neurosecretory dysfunction (n=45).
- Mean (SD) HSDS at AH was -1.30 (1.06) in patients who were pubertal at baseline (n=278) and -1.27(1.11) in patients who were pre-pubertal (n=476).
- The mean (SD) difference in AH achieved and estimated target height was -4.55 (7.20) cm.
- Figure 2 shows the difference between AH SDS and target height SDS for different categories of GHD patients.

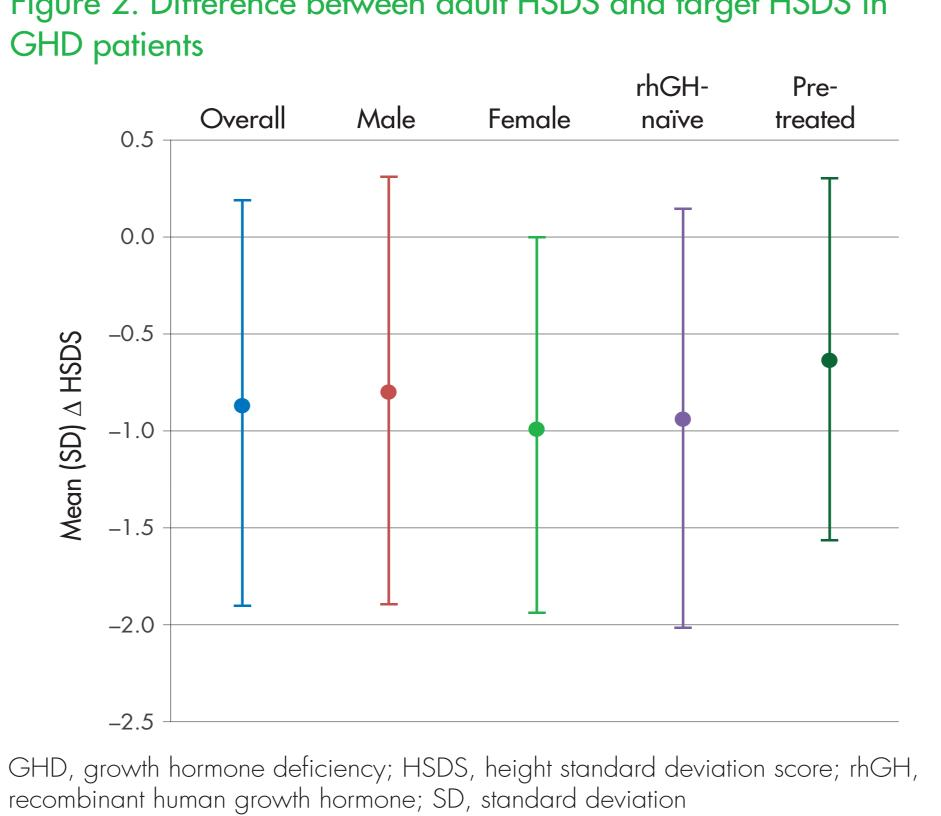
Figure 2. Difference between adult HSDS and target HSDS in



HSDS, height standard deviation score; rhGH, recombinant human growth hormone; SD, standard deviation; SGA, small for gestational age

Conclusions

- Based on this analysis, Omnitrope[®] treatment improves AH of rh-GH naïve children with GHD and SGA in real-life clinical practice.
- PATRO Children is an ongoing study, and will



continue to provide further long-term data on AH with Omnitrope[®] treatment in these and other approved indications.

References

- . European Medicines Agency. Omnitrope[®] Summary of Product Characteristics. Available from: www.ema.europa.eu/docs/en_GB/document_library/EPAR_-_ Product_Information/human/000607/WC500043695.pdf.
- 2. Pfäffle R, Schwab KO, Marginean O, et al. Design of, and first data from, PATRO Children, a multicentre, noninterventional study of the long-term efficacy and safety of Omnitrope[®] in children requiring growth hormone treatment. Ther Adv Endocrinol Metab 2013; 4: 3–11.

Acknowledgements and disclosures

The PATRO Children study is funded by Sandoz/Hexal AG. SK, PB, KOS and SL have acted as advisors and/or speakers for Sandoz/Hexal AG. MZ and HZ are employees of Sandoz/Hexal AG.

Medical writing support was provided by Tony Reardon, Spirit Medical Communications Ltd, supported by Sandoz/Hexal AG.

The authors thank all patients and investigators who participated in the PATRO Children study.

HQ/OMN/19-0021







