



Contemporary Surgical Approach in CAH 46XX – Results from the I-DSD/I-CAH Registries

Doris Hebenstreit¹, S. Faisal Ahmed², Nils Krone³, Christoph Krall⁴, Jillian Bryce², Carlo Acerini⁴[†], Sabah Alvi⁵, Antonio Balsamo⁶, Niels Birkebaek⁷, Walter Bonfig⁸, Hedi Claahsen van der Grinten⁹, Eduardo Correa Costa¹⁰, Feyza Darendeliler¹¹, Liat de Vries¹², Christa Flueck¹³, Tulay Guran¹⁴, Ayla Güven¹⁵, Violeta Iotova¹⁶, Birgit Koehler¹⁷†, Daniel Konrad¹⁸, Marta Korbonits¹⁹, Ruth Krone²⁰, Tatjana Milenkovic²¹, Ana Vieites ²², Richard Ross³, Jennyver-Tabea Schröder¹⁸, Alexander Springer²³

Introduction

Genitoplasty in girls with congenital adrenal hyperplasia (CAH) remains controversial and, globally, little consensus exists on the indication as well as the timing of these procedures. Currently, it is unclear whether this increased controversy has led to any notable shifts in practice.

Objective

To evaluate recent international trends in surgical practice in girls with CAH.

Patients and Methods

The I-DSD and the I-CAH registries are international registries that use a common platform approved by the National Research Ethics Service of the United Kingdom for storage of pseudo-anonymised dataAll cases that had been classified in the I-CAH/I-DSD registry as 46XX CAH and who were born prior to 2017 were identified (555 participants from 41 centres, born 1953-2016). Centres were approached to obtain information on factors that influenced the option of performing surgery, timing and type of surgery.

Surgery age by continent and time

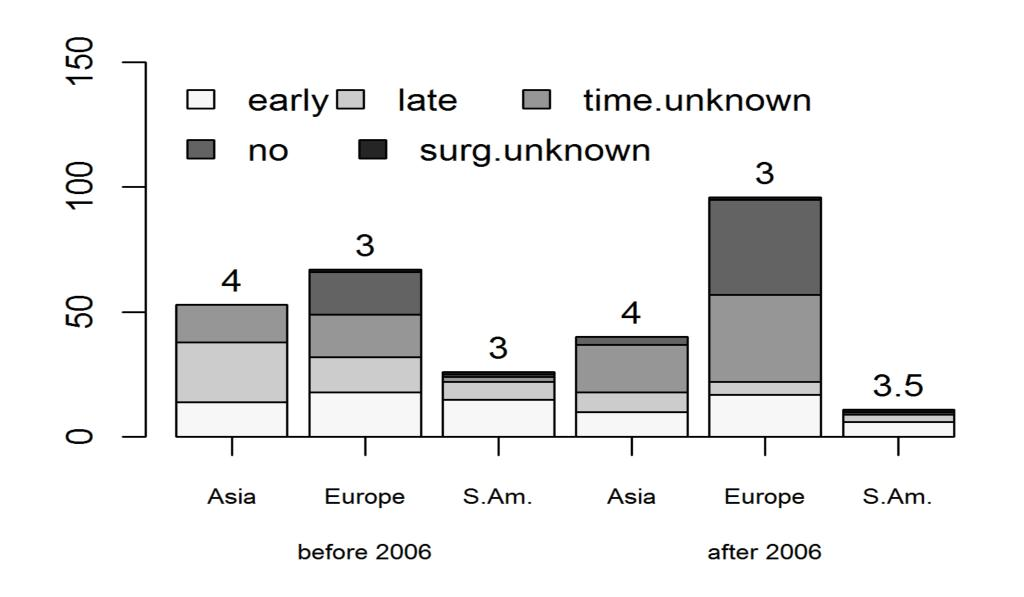
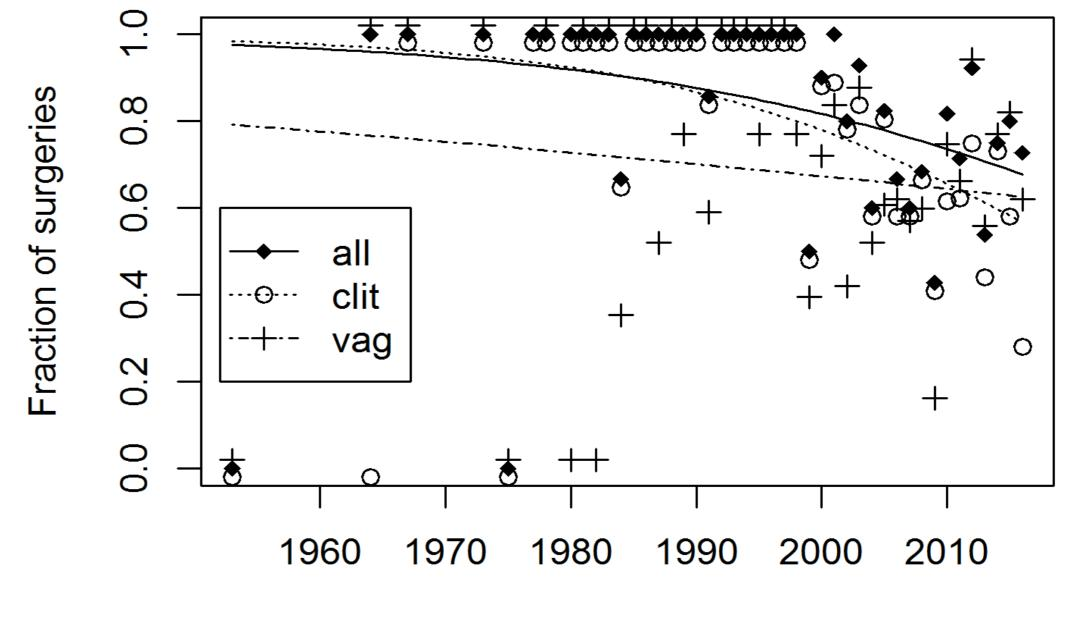


Figure 1 Surgery before and after the consensus statement 2006 in different regions and median prader score



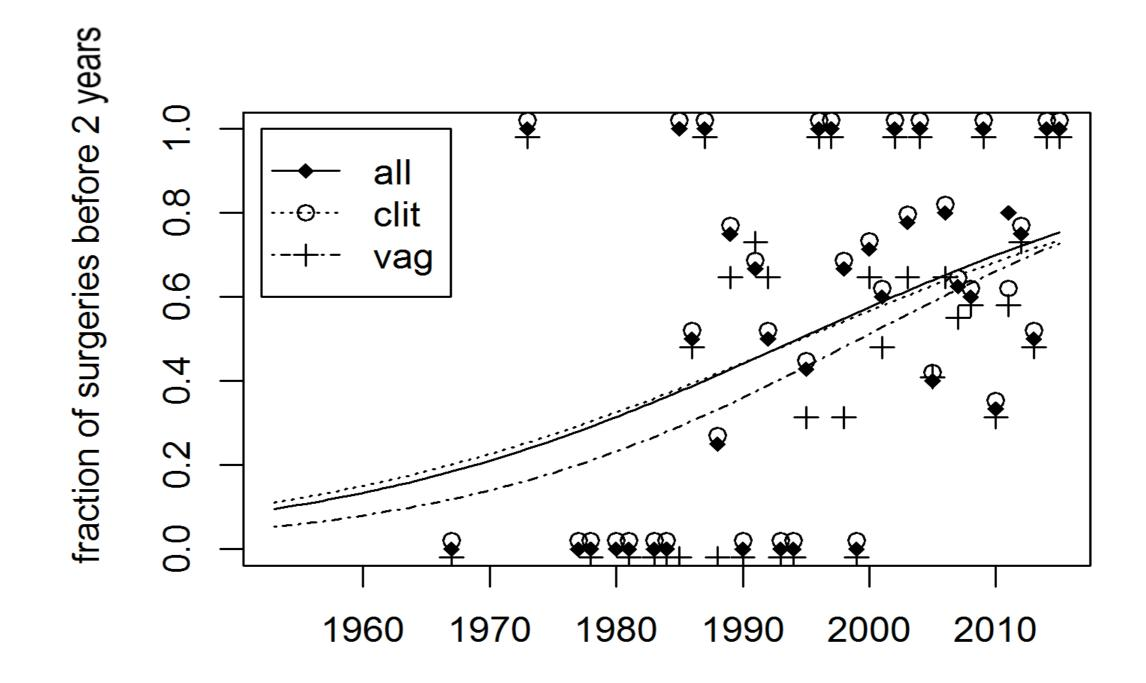
Results

Of the 330 participants, 208 (63%) presented within the first month of life. 326 (99%) cases were assigned female. Genital surgery had been performed in 251 (76%). The proportion of girls that had undergone surgery showed geographical variation with 64%, 89% and 97% of cases residing in Europe, South America and Asia, respectively (figure 1). Median age at first surgery was 1 year (0, 15), with clitoral surgery and vaginal surgery at 1 year (0, 15) and 1 year (0, 38), respectively. In a logistic regression model, the incidence of surgery showed a trend to reduced number of surgeries over time (figure 2). However, in those cases who did have surgery, there was an increased trend over time of undergoing surgery before 24 months of life (figure 3) Limitations: Data were extracted from a huge database and there may be reporting and/or selection bias.

Conclusion

Surgery in DSD remains a controversial topic. Despite the widespread controversy in the medical community, media and Year of first presentation

Figure 2 The percentage (0-1) surgeries and type of surgery over the years (all=surgery; clit=clitoral surgery; vag=vaginoplasty)



general population, there is a significant lack of reliable and prospective data. This large international study provides a clear snapshot of current practice and reveals geographical and temporal differences. Whilst there is a trend towards avoiding surgery in Europe, there also seems to be a significant trend towards aiming for surgery within the first two years of life.

- ¹ Department of Urology, Medical University Innsbruck, Innsbruck, Austria
- ² Developmental Endocrinology Research Group, Royal Hospital for Children, University of Glasgow, Glasgow, UK ³ University of Sheffield, Sheffield, UK
- ⁴ Department of Paediatrics, University of Cambridge, UK

Doris Hebenstreit

BRFC10-001

- ⁵ Paediatric Endocrinology, Leeds Children's Hospital, Leeds Teaching Hospitals NHS Trust, Leeds, UK
- ⁶ Department of Medical and Surgical Sciences, Pediatric Unit, S.Orsola-Malpighi University 6 Hospital, Bologna, Italy
- ⁷ Department of Paediatrics, Aarhus University Hospital, Aarhus N., Denmark
- ⁸ Department of Paediatrics, Technical University München, D-80804 Munich, Germany
- ⁹ Department of Paediatric Endocrinology, Radboud University Medical Centre, Nijmegen Netherlands
- ¹⁰ Paediatric Surgery and Urology Department, Hospital de Clínicas de Porto Alegre, UFRS, Porto Alegre, Brazil

Sex differentiation, gonads and gynaecology or sex endocrinology

- ¹¹ Istanbul Faculty of Medicine, Department of Paediatrics, Paediatric Endocrinology Unit, Istanbul University, Çapa 34093, Istanbul, Turkey
- ¹² The Jesse and Sara Lea Shafer Institute of Endocrinology and Diabetes, Schneider Children's Medical Center of Israel, Israel

Year First Presentation

Figure 3 Percentage (0-1) of surgery before 2 years of age over time (all=surgery; clit=clitoral surgery; vag=vaginoplasty)

¹³ Pediatric Endocrinology, Diabetology and Metabolism, Department of Pediatrics, University Hospital Inselspital, University of Bern, Switzerland ¹⁴ Marmara University, Department of Pediatric Endocrinology and Diabetes, Pendik, Istanbul, Turkey ¹⁵ Saglik Bilimleri University Medical Faculty, Zeynep Kamil Women and Children Hospital, Pediatric Endocrinology Clinic, Istanbul, Turkey ¹⁶ Department of Paediatrics, Medical University-Varna, UMHAT "Sv. Marina", Varna, Bulgaria ¹⁷ Klinik für Padiatrische Endokrinologie und Diabetologie, Charité, Corporate Member of Freie Universität Berlin, Humboldt-Universität zu Berlin, Germany ¹⁸ Division of Paediatric Endocrinology and Diabetology, University Children's Hospital, Zurich, Switzerland ¹⁹ Department of Endocrinology, William Harvey Research Institute, Barts and the London School of Medicine, Queen Mary University of London, London, UK. ²⁰ Birmingham Women's & Children's Hospital, Department for Endocrinology & Diabetes, Birmingham, UK ²¹ Department of Endocrinology, Mother and Child Health Care Institute of Serbia "Dr Vukan Čupić", Belgrade, Serbia ²² Centro de Investigaciones Endocrinológicas, División de Endocrinología, Hospital de Niños Ricardo Gutiérrez, Buenos Aires, Argentina ²³ Department of Paediatric Surgery, Medical University Vienna, Vienna, Austria

