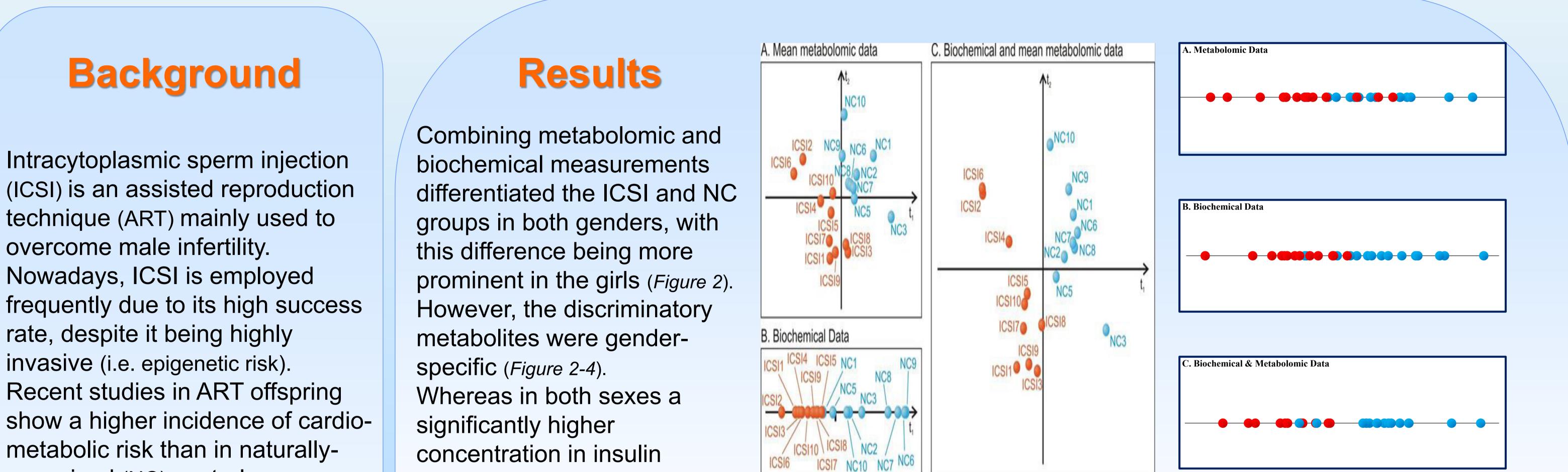


P3-1254

Untargeted Plasma Metabolomics in Prepubertal ICSI & naturally conceived Children **Unravels Gender - dimorphic Metabolic Trajectories after ICSI** FORTH|ICEHT



¹Division of Endocrinology, Diabetes and Metabolism, First Department of Pediatrics, Athens University Medical School, Athens, Greece, ²Metabolic Engineering & Systems Biology Laboratory, Institute of Chemical Engineering Sciences, Foundation for Research and Technology-Hellas (FORTH/ICE-HT), Patras, Greece, ³Department of Clinical Biochemistry, "Aghia Sophia" Children's Hospital, Athens, Greece, ⁴Division of *In Vitro* Fertilization, First Department of Obstetrics and Gynecology, Athens University Medical School, Athens, Greece, ⁵Division of Endocrinology, Second Department of Obstetrics and Gynecology, Athens University Medical School, Athens, Greece, # Current address: Computational Medicine Center, Sidney Kimmel Medical College, Thomas Jefferson University, Philadelphia, PA, USA **Disclosures:** All authors have nothing to disclose



conceived (NC) controls. Thus, in our prior untargeted metabolomic study between ICSI and NC prepubertal girls, we demonstrated insulin resistance in the former.

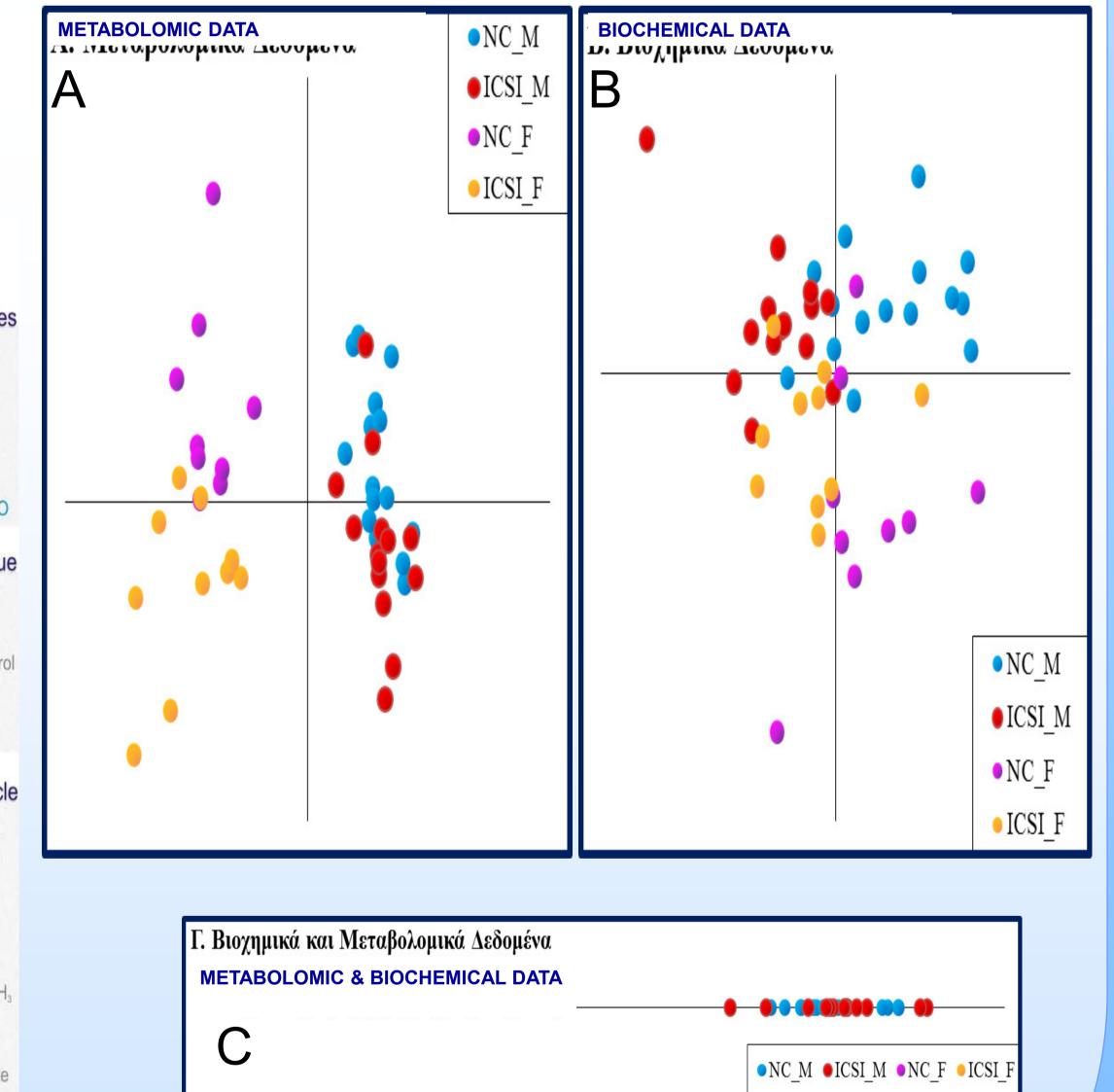
Objectives

resistance associated metabolites was observed

in the ICSI group, in the ICSI boys the largest difference relatively to the NC group was the significantly smaller concentration of the aromatic amino acids, potentially correlated with brain and liver abnormalities.

Figure 2. PLS-DA graphs for (A) the mean metabolic profiles, (B) the biochemical profile data and (C) the biochemical combined with the mean metabolic profile data. In all cases, the analysis indicates a fair discrimination between the control (9 girls) and the ICSI (10 girls) groups.

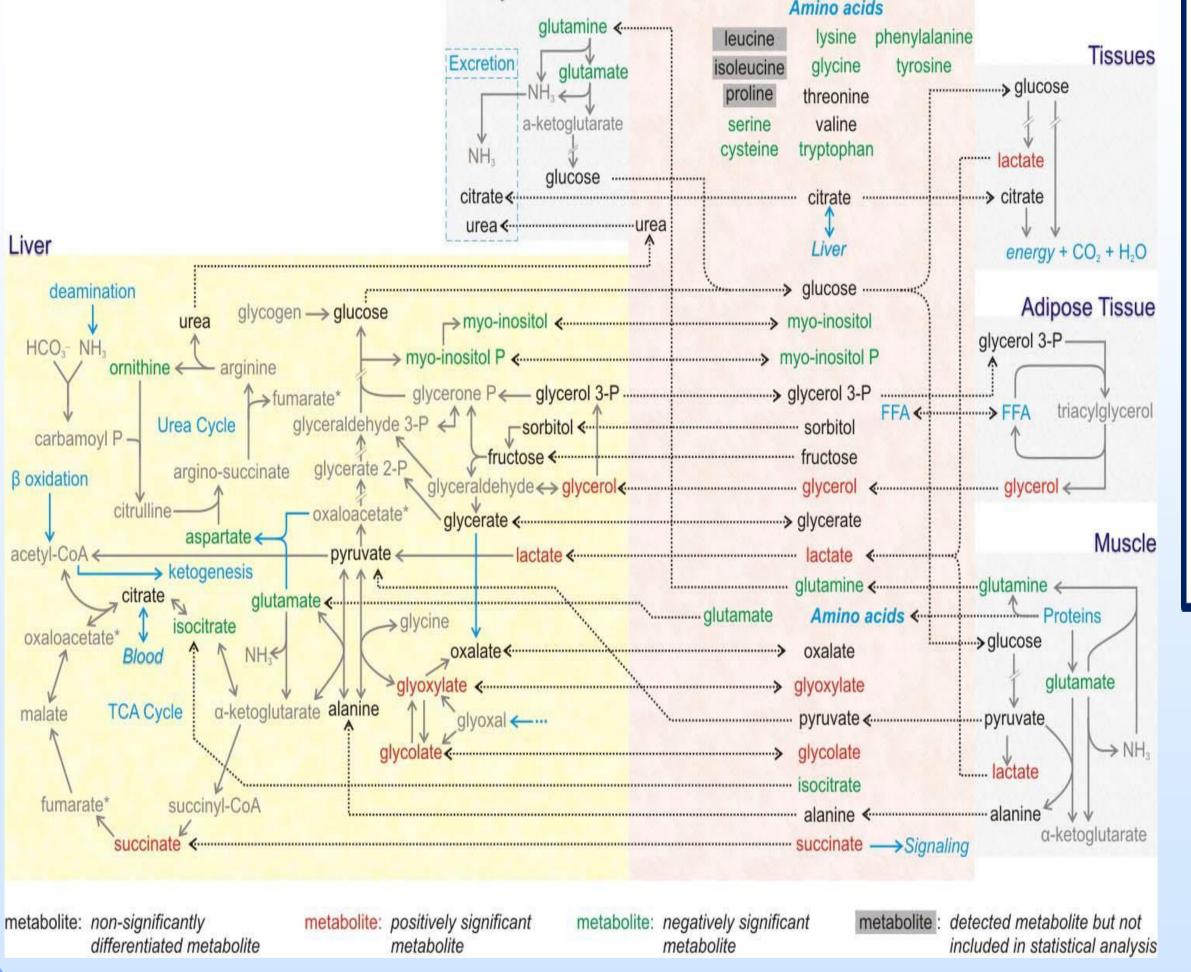
Figure 3. PLS-DA graphs for (A) the mean metabolic profiles, (B) the biochemical profile data and (C) the biochemical combined with the mean metabolic profile data. In all cases, the analysis indicates a fair discrimination between the control (15 boys) and the ICSI (10 boys) groups.



Untargeted plasma metabolomic analysis of ICSI and NC prepubertal boys was performed to detect possible gender-dimorphic metabolic differences with respect to the girl study group.

Methods

Blood plasma samples of strictly matched ICSI and NC boys were analysed by Gas Chromatography - Mass Spectrometry (GC-MS) metabolomics. Both metabolomic and biochemical data were analyzed using multivariate statistics and compared with the corresponding results of the girl ICSI and NC groups. The results were visualized on a reconstructed inter-organ metabolic network (Figure 1).



Kidney

Blood

Figure 1. Inter-organ metabolic network

Figure 4. PLS-DA graphs for (A) the mean metabolic profiles, (B) the biochemical profile data and (C) the biohemical combined with the mean metabolic profile data. In all cases, the analysis indicates a fair discrimination between the control and the ICSI groups.

Conclusions

Our results suggest an increased risk for metabolic disorders as a result of ICSI in both boys and girls. By providing a high resolution perspective of the metabolic state in pre-pubertal children, metabolomics might help develop gender-specific tests and treatments.

1. Gkourogianni A, Klapa MI, Kanaka-Gantenbein C, Chrousos GP et al., PLoS One. 2014 ; 11;9(4):e94001. 2. Kanaka-Gantenbein C, Chrousos GP et al., Fertil Steril. 2010; 94(5): 1693-9 3. Kanaka- Gantenbein C, Chrousos GPet al., Prog Brain Res, 2010; 182: 161-74 4. Kanani H, Klapa MI et al., J Chromatogr B Analyt Technol Biomed Life Sci. 2008; 15;871(2):191-201

Supported by a Grant of the Hellenic Endocrine Society

