Clinical features and body mineral density in Italian patients with rapid onset obesity with hypoventilation, hypothalamic dysfunction, autonomic dysregulation and neural tumor (ROHHADNET): a single center observational study.

Angelelli Alessia^{1,2}, Fava Daniela², Al-Thiabat Hanan², Guglielmi Davide^{1,3}, Lorenzini Ceradelli Francesca^{1,2}, Maiorano Nadia Gabriella^{1,2}, Marasini Lucia^{1,2}, Pistorio Angela⁴, Ceccherini Isabella⁵, Napoli Flavia¹, Di lorgi Natascia^{1,2}, Maghnie Mohamad^{1,2}

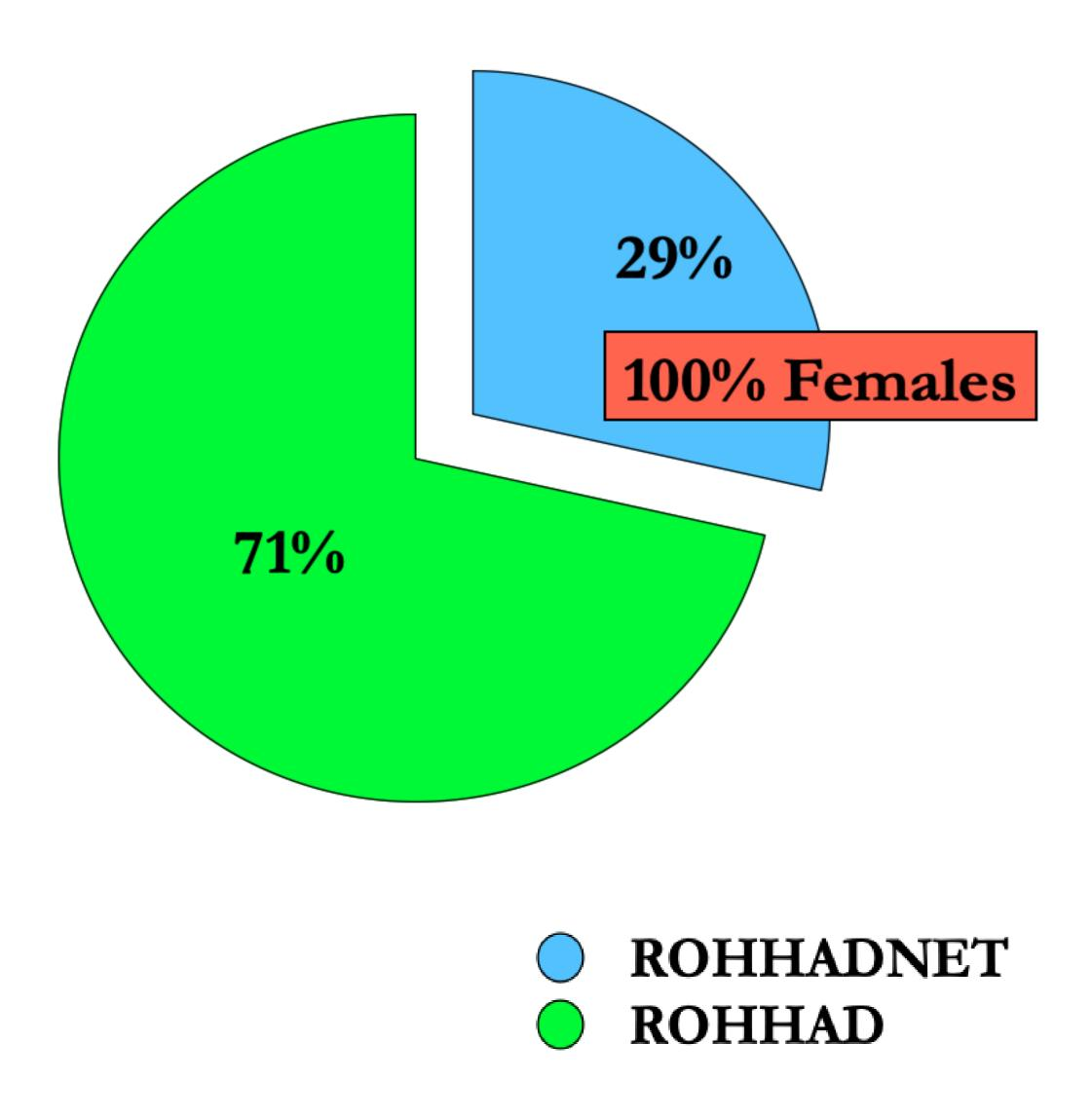
^{1.}Pediatric Endocrine Unit, IRCCS Istituto Giannina Gaslini, Genoa, Italy. ^{2.}DINOGMI University, Rome, Italy. ^{4.}Epidemiology and Biostatistics Unit, IRCCS Istituto Giannina Gaslini, Genoa, Genoa, Italy. ^{5.}Medical Genetics Unit, IRCCS Istituto Giannina Gaslini, Genoa, Italy.

Background and Aim

patients with NET (57,1%) and 3 without NET (42,9%) (p=0.2). Nine patients patients have adrenal insufficiency, 2 with NET (25%) and 6 without NET (p =1.00). Prolactin level is elevated in all patients with NET, and 8 patients without NET. Five patients have strabismus, 3 patients with NET (60%), and 2 without NET (p =0.1). Nine patients have autonomic dysfunction, 1 with NET Subjects and Methods (11,1%), and 8 without NET (p =0.1). Back to data from birth, there is no difference in standardized birth length between the two groups, while patients with NET show a lower median birth weight SDS (-0,26 vs 0,84, p=0.06). Regarding DXA parameters, there is no difference in BMD SDS total body between ROHHAD and ROHHADNET patients, while ROHHADNET show a higher BMD SDS L1-L4 (1.55 vs 0.7) (p =0.06).

ROHHAD (rapid onset obesity with hypoventilation, hypothalamic In our cohort of 14 patients (9 females, 64,3%), NET are reported in 4 females dysfunction, autonomic dysregulation) syndrome is a rare and (28,5%). Median age at rapid weight gain onset is 3 years in both groups (2.5 – underdiagnosed disease with high morbility and high mortality rate. 3 vs 1.5 – 4). Median BMI SDS at diagnosis is +4.13 vs +4.6. Seven patients When a neural crest tumor (NET) is detected (56% of patients) the have pubertal disorder (either precocious puberty or central hypogonadism), 4 acronym used is ROHHADNET. The aim of this study is to analyze the relationship between clinical have GHD, 4 with NET (44,4%) and 5 without NET(p=0.22). Ten patients have variables, hypothalamic-pituitary disorders, DXA parameters and central hypothyroidism, 2 with NET (20%) and 8 without NET (p=0.52). Eight neural tumors, in ROHHAD and ROHHADNET patients. We included individuals with ROHHAD and ROHHADNET, who were followed at our centre (Pediatric Endocrine Unit, IRCCS Istituto Giannina Gaslini, Genova, Italy) between January 2008 and December

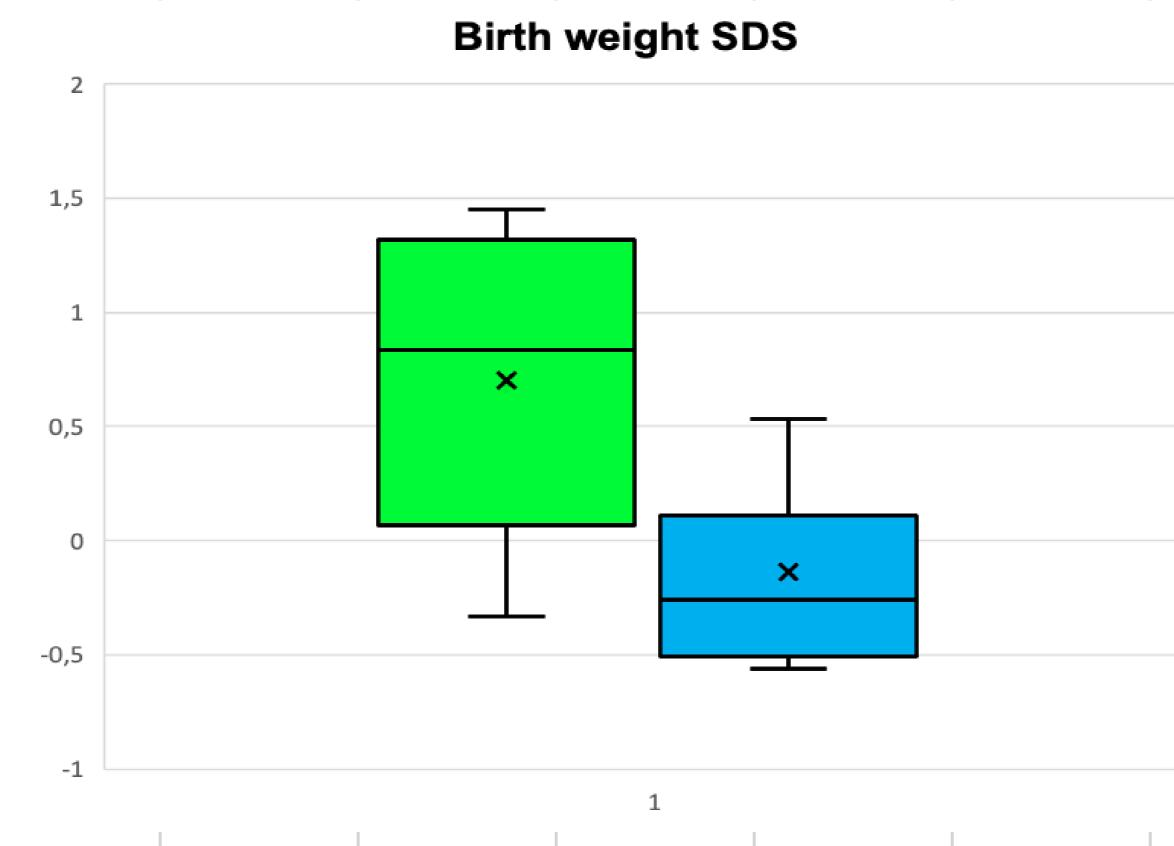
2020 (median follow up 7.82 years, 4.12-8.80 y). They were selected by clinical criteria, after excluding Prader-Willi Syndrome and Congenital Central Hypoventilation Syndrome. Medical history, anthropometric, hormonal and densitometric data were collected for the two groups of patients (ROHHAD and ROHHADNET) and analyzed.



Conclusions

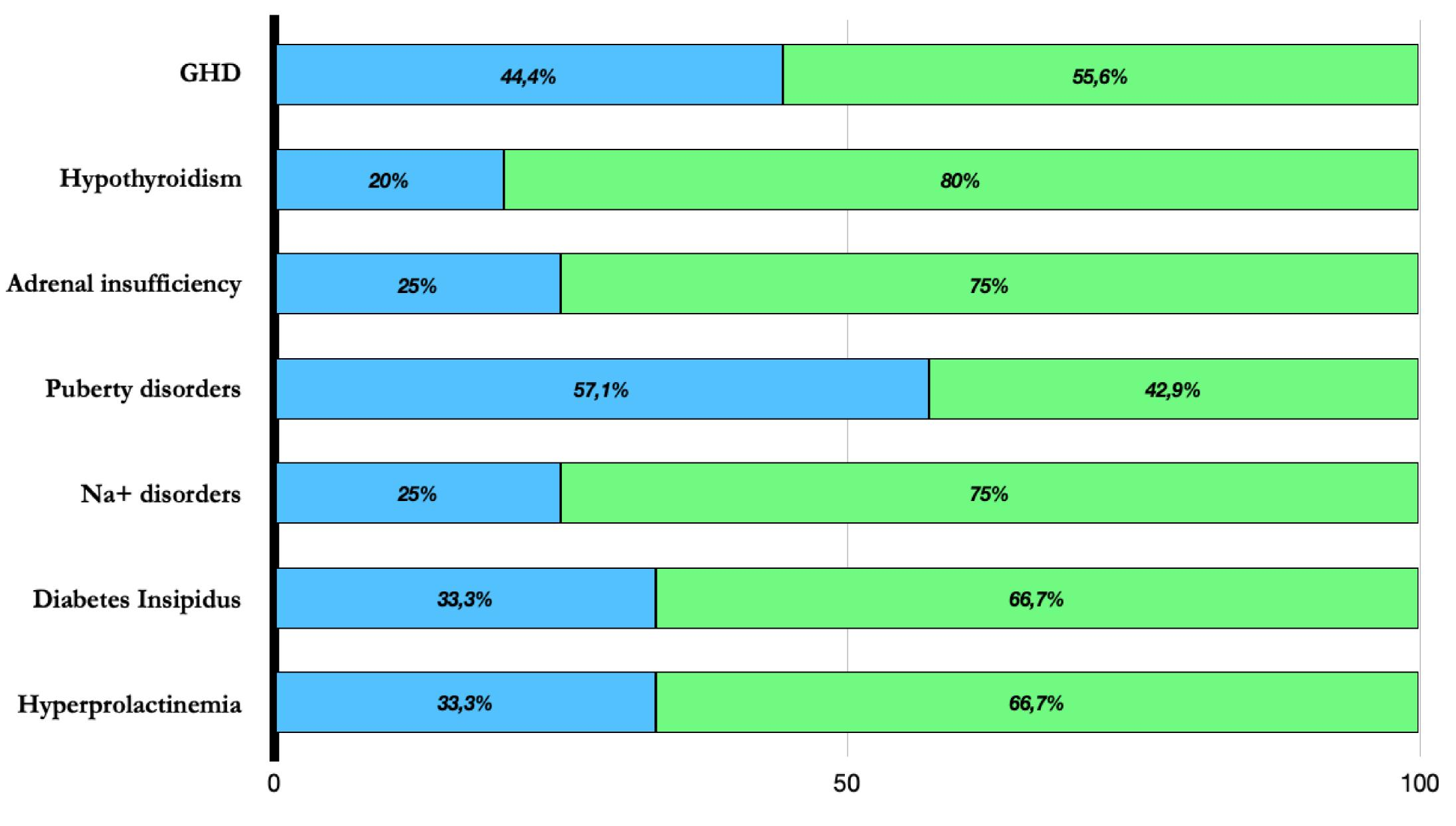
Results

Our patients with ROHHAD who developed NET are females (100%), they tend to have a lower birth weight, higher BMD SDS L1-L4, and greater incidence of strabismus and autonomic dysfunction. None of these associations are significant because of the low number of enrolled patients. Multicentric cohorts need to be analyzed in order to better understand the clinical characteristics of this rare and severe disease.





Prevalence of neural tumors (NETs) in ROHHAD patients with hypothalamic-pituitary disorders




Association between DXA parameters and neural tumors (NETs)

	NET Yes (n=4)	NET No (n=10)	P value
BMD-z score L1-L4	1.55 (0.45 - 2.3)	0.7 (-0.7 - 0.9) [n=9]	0.06
BMD-z score Total Body Less Head	1.25 (0.55 - 2)	0.4 (-0.55 - 1.35) [n=8]	0.27
BMD-z score Total Body	1.1 (0.95 - 1.85)	0.6 (-0.4 - 1.5) [n=9]	0.40
Android/Gynoid Ratio	1.05 (0.95 - 1.12)	0.97 (0.93 - 1.01)	0.29
Truncal Fat mass / Total Fat mass	0.52 (0.48 - 0.54)	0.48 (0.47 - 0.51)	0.47
Percentage of Fat mass	50.36 (42.63 - 53.78)	46.81 (43.99 - 51.33)	0.72
Percentage of Fat Free mass	44.77 (40.68 - 49.79)	44.33 (40.84 - 48.25)	0.94

References

- Ize-Ludlow D et al: Rapid-onset obesity with hypothalamic dysfunction, hypoventilation, and autonomic dysregulation presenting in childhood. Pediatrics 2007. Bougnères P et al: Endocrine manifestations of the rapid-onset obesity with hypoventilation, hypothalamic, autonomic dysregulation, and neural tumor syndrome
- in childhood. J Clin Endocrinol Metab. 2008. Lee JM et al: Rapid-Onset Obesity with Hypoventilation, Hypothalamic, Autonomic Dysregulation and Neuroendocrine Tumors (ROHHADNET) Syndrome: A Systematic Review. Biomed Res Int. 2018.
- Harvengt et al: ROHHAD(NET) Syndrome: Clinical Review J Clin Endocrinol Metab, July 2020.
- Gharial et al: Neuroimaging and Pathology Findings Associated With Rapid Onset Obesity, Hypothalamic Dysfunction, Hypoventilation, and Autonomic Dysregulation (ROHHAD) Syndrome. J Pediatr Hematol Oncol. 2020.
- Pranzatelli MR, Tate ED and McGee NR (2017) Demographic, Clinical, and Immunologic Features of 389 Children with Opsoclonus-Myoclonus Syndrome: A Cross-sectional Study. Front. Neurol. 8:468.







2021 2021

