
ESPE 2021



PREVALENCE OF SKIN REACTIONS AMONG PEDIATRICS PATIENTS WITH TYPE 1 DIABETES USERS OF GLUCOSE SENSORS

López Menau, MC¹. Germán Angulo, P¹. Lóppez Sánchez, B¹. Luna Bastante, L^{1,2}. Corredor Andrés, B¹. Remedios Mateo, L¹. ¹ Paediaric Service^{, 2} Dermatology Service. Hospital Virgen de la Salud, Toledo.

CONTACT INFOMRATION: bea.corredor@gmail.com

INTRODUCTION:

Glucose sensors are medical devices used in glycaemic control of patients with type 1 diabetes (T1D). The rise in the number of users has resulted in the increasing detection of local skin reactions by these devices. Among allergens with sensitizing capacity, the most important is isobornyl acrylate (IBOA). Other allergens are: 2.6- Di-tert-butyl-4-cresol (BHT), colophon, abitol, mixture of sesquiterpenic lactones and N,N-dimethylacrylamide.

AIM: Study the prevalence of skin reactions to glucose sensors (GS) and evaluate which ones are allergic to these substances.

METHODS AND PATIENTS:

Descriptive observational study in 156 paediatric patients with T1D.



DO THEY REPORT ANY SKIN LOCAL REACTION?

Image 1



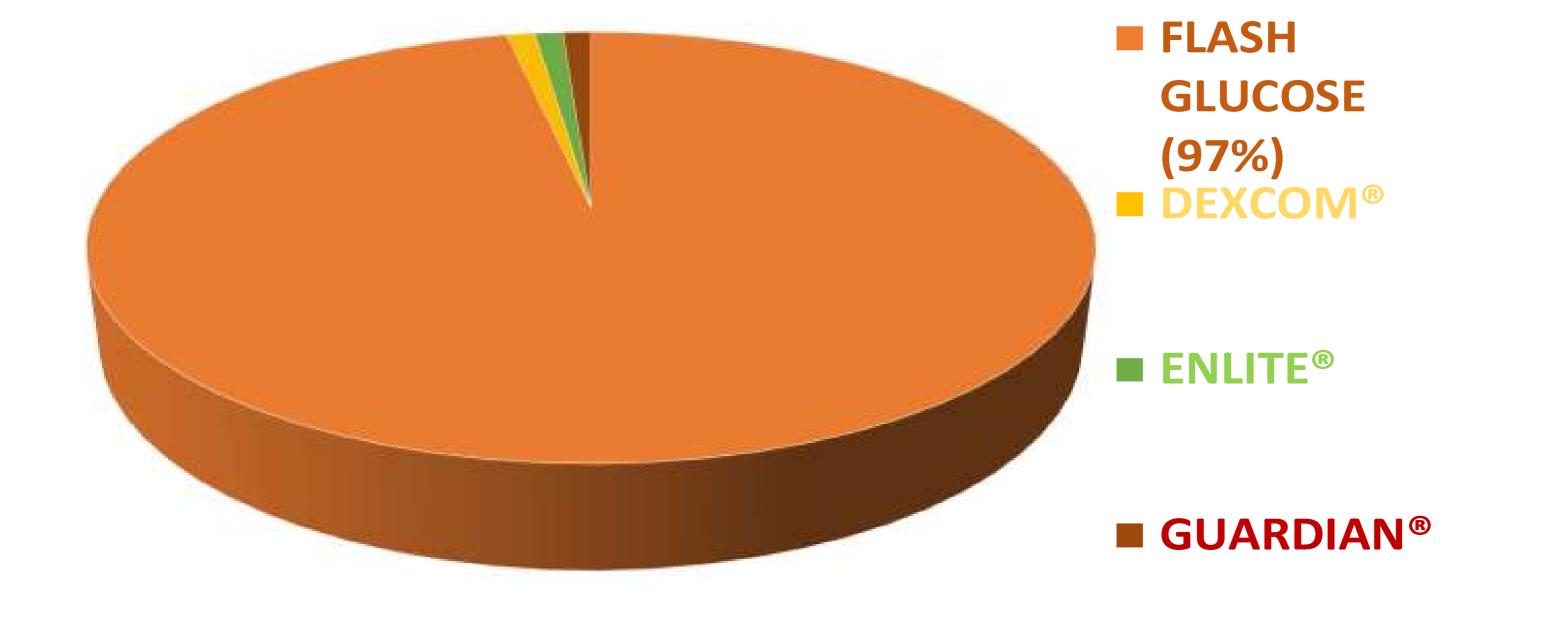
Skin-prick tests

Image 2

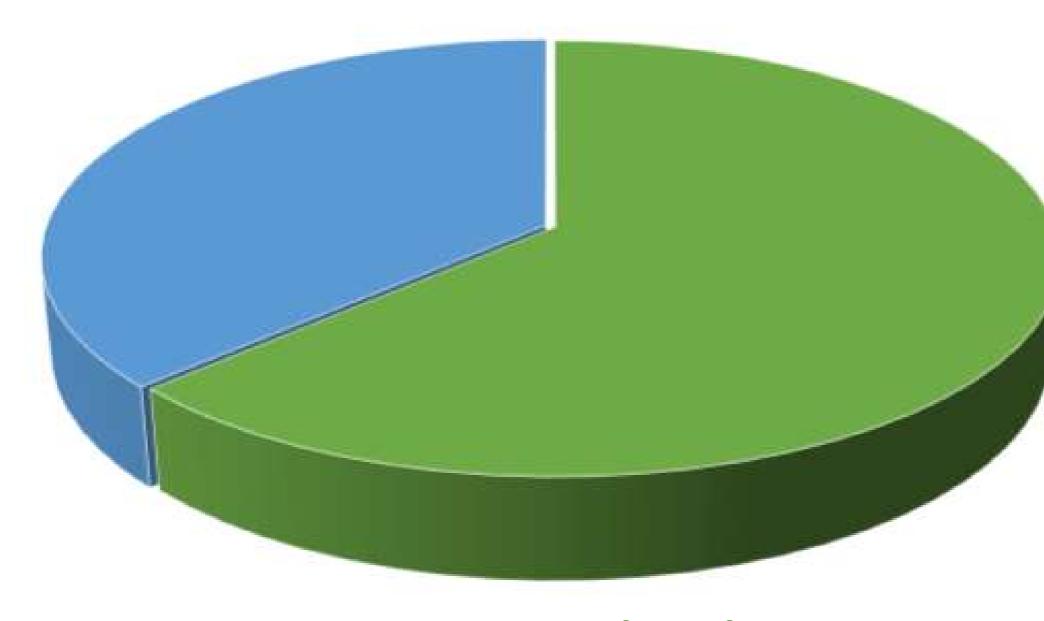
SURVEY OF SKIN REACTION

93 PATIENTS PERFORMED THE SURVEY (49: males, 44: females) **RESULTS:**

TYPE OF GLUCOSE SENSORS:



PREVALENCE OF SKIN REACTION:



■ ASYMPTOMATIC (63%) SKIN REACTION (37%)

10 of 34 patients who suffered a skin reaction were referred to the contact dermatitis unit

SELF-REPORTED SKIN REACTION:

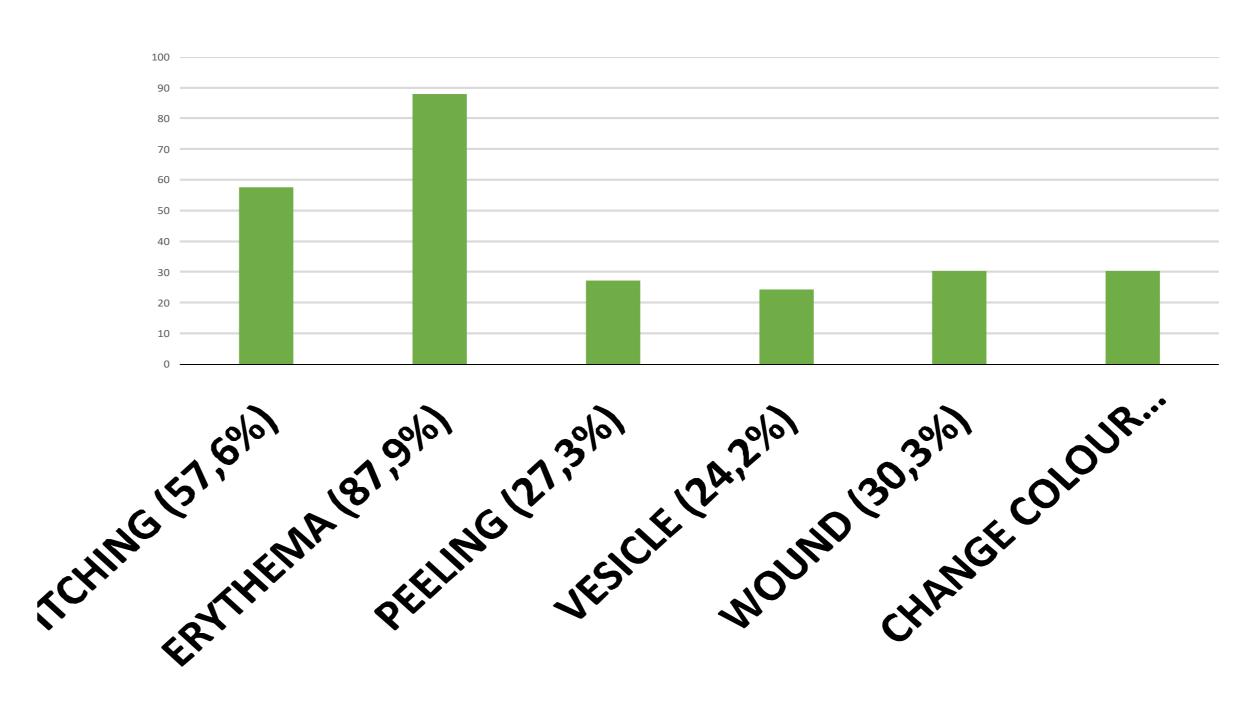




Image 1



4= allergic contact dermatitis (all flash glucose monitoring system users) caused to: black rubber //colophony rosin // IBOA // colophony rosin + IBOA

2= allergic contact dermatitis to sensor element -not parched-

2= non-contact dermatitis.

CONCLUSIONS: Skin dermatitis is a frequent complaint among glucose sensors users. The results of this study indicate that an evaluation of the skin area where the glucose sensor is placed must be introduced in our daily T1D clinics in order to improve and provide adequate care of our diabetic patients.

